

Unraveling assemblage of microbial community dwelling in Dabaoshan As/Pb/Zn mine-impacted area: A typical mountain mining area of South China

Jian-Li Liu, Jun Yao, Ruofei Li, Houquan Liu, Jun-Jie Zhu, Geoffrey Sunahara, Robert Duran

► To cite this version:

Jian-Li Liu, Jun Yao, Ruofei Li, Houquan Liu, Jun-Jie Zhu, et al.. Unraveling assemblage of microbial community dwelling in Dabaoshan As/Pb/Zn mine-impacted area: A typical mountain mining area of South China. Science of the Total Environment, 2024, 912, pp.168850. 10.1016/j.scitotenv.2023.168850. hal-04355237

HAL Id: hal-04355237 https://univ-pau.hal.science/hal-04355237

Submitted on 25 Mar 2024

HAL is a multi-disciplinary open access archive for the deposit and dissemination of scientific research documents, whether they are published or not. The documents may come from teaching and research institutions in France or abroad, or from public or private research centers. L'archive ouverte pluridisciplinaire **HAL**, est destinée au dépôt et à la diffusion de documents scientifiques de niveau recherche, publiés ou non, émanant des établissements d'enseignement et de recherche français ou étrangers, des laboratoires publics ou privés.

1	Unravel	ing assemblage of microbial community dwelling in Dabaoshan
2	As/Pb/Zn m	nine-impacted area: A typical mountain mining area of South China
3		
5		
4	J	fian-li Liu ^{a *} , Jun Yao ^a , Ruofei Li ^a , Houquan Liu ^a , Jun-jie Zhu ^a ,
5		Geoffrey Sunahara ^{a,b} , Robert Duran ^{a,c}
6		
7	^a School of Wat	er Resources and Environment and Research Center of Environmental
8	Science and I	Engineering, Sino-Hungarian Joint Laboratory of Environmental
9	Science and I	Health, Beijing Key Laboratory of Water Resources & Environmental
10	Engineering,	China University of Geosciences (Beijing), 29 Xueyuan Road,
11	Haidian Dist	rict, 100083 Beijing, China
12	^b Department of	Natural Resource Sciences, McGill University, Montreal, Quebec,
13	H9X3V9, Can	ada
14	° Université de l	Pau et des Pays de l'Adour/E2S UPPA, IPREM UMR CNRS 5254, BP
15	1155, 64013 P	au Cedex, France
16		
17	Submitted to:	Science of the Total Environment
18	Word count:	4910 (excluding Abstract, References, and figure and table captions)
19	Figures:	6
20		
21	* Correspondi	ng Author. School of Water Resource and Environment
22	Engineering	, China University of Geosciences (Beijing), 29 Xueyuan Road,
23	Haidian Dis	trict, 100083 Beijing, China, E-mail: ljl2489@cugb.edu.cn (J. Yao),
24	Tel: +86-10	-82321958
25		

26 Abstract

27 Microbial community assemblage includes microorganisms from the three domains including Bacteria, Archaea, and Eukarya (Fungi), which play a crucial role in geochemical 28 cycles of metal(loid)s in mine tailings. Mine tailings harbor vast proportions of metal(loid)s, 29 representing a unique source of co-contamination of metal(loid)s that threaten the 30 environment. The elucidation of the assembly patterns of microbial communities in 31 32 mining-impacted ecospheres has received little attention. To decipher the microbial 33 community assembly processes, the microbial communities from the five sites of the Dabaoshan mine-impacted area were profiled by the MiSeq sequencing of 16S rRNA 34 35 (Bacteria and Archaea) genes and internal transcribed spacers (Fungi). Results indicated that 36 the coexistence of 31 bacterial, 10 fungal, and 3 archaeal phyla, were mainly dominated by 37 Mucilaginibacter, Cladophialophora, and Candidatus Nitrosotalea, respectively. The 38 distribution of microorganisms was controlled by deterministic processes. The combination of Cu, Pb, and Sb was the main factor explaining the structure of microbial communities. 39 40 Functional predicting analysis of bacteria and archaea based on the phylogenetic investigation of communities by reconstruction of unobserved states analyses revealed that 41 42 the metabolic pathways related to arsenite transporter, arsenate reductase, and Fe-S cluster 43 were important for metal detoxification. Furthermore, the ecological guilds (pathogens, symbiotrophs, and saprotrophs) of fungal communities explained 44.5% of functional 44 prediction. In addition, metal-induced oxidative stress may be alleviated by antioxidant 45 46 enzymes of fungi communities, such as catalase. Such information provides new insights into the microbial assembly rules in co-contaminated sites. 47

48 Keywords: Assembly process; Mine-impacted ecospheres; Co-occurrence network;
49 Potential functional metabolism; Keystone taxa

50

51 **1. Introduction**

Sustainable environmental protection for non-ferrous mining wastes is vital for 52 the development of the national economy, industry, science, and technology. The 53 54 annual discharge of non-ferrous mining and smelting slag in the world exceeds 10 55 billion tons, which are open-air stacked in mine tailing dams (Wang et al., 2017). The 56 content of metal(loid)s in non-ferrous tailings accounts for 30% - 90% of total industrial discharges, and flotation reagents were three times more enriched than 57 pesticides in agricultural fields (Liu et al., 2018; Zhang et al., 2020). Such large 58 quantities of tailings containing toxic, hardly decomposed, and complex multiple 59 contaminants have seriously threatened food security and ecological security 60 (Alakangas et al., 2010; Liu et al., 2022a; Zhu et al., 2018). Complexation between 61 metals and organic flotation reagents can accelerate the migration and transformation 62 63 of metals, as well as inhibit the degradation of flotation reagents (Zhang et al., 2020; 64 Zhu et al., 2018). Furthermore, exposure to toxicants in anthropogenic tailing dams by drinking the contaminated water, ingestions of soil and food grown on the waste, and 65 66 dust inhalation could lead to dire consequences for human health (Hudson-Edwards, 2016; Torres et al., 2018; Wang et al., 2017). 67

Arsenic (As) bearing minerals are ubiquitous in tailings, including sulfides, 68 69 sulfosalts, arsenates, and arsenites (Giloteaux et al., 2013). Arsenic has been listed as a suspected carcinogen by the International Agency for Research on Cancer, which is 70 71 an agency of the World Health Organization. Additionally, the United States 72 Environmental Protection Agency and the United Nations Environment Programme 73 also recognize arsenic as a hazardous substance with potential carcinogenic properties. 74 Arsenic, regarded as an environmental threat for all types of organisms, could induce 75 cancers of the skin, lung, liver, and bladder among other tissues (Speer et al., 2023).

76	Besides arsenic, elevated concentrations of associated metal(loid)s, such as copper
77	(Cu), lead (Pb), and zinc (Zn), are frequently found in or around mine tailings
78	worldwide (Hudson-Edwards, 2016).
79	Microorganisms (including Bacteria, Archaea, and Fungi) are important in the
80	transformation of metal(loid)s ensuring the functions that sustain ecosystems. Bacteria
81	are the dominant tailing-associated microorganisms (> 97%), followed by Archaea
82	(0.26% - 2.75%), and Eukarya (0.21% - 0.11%) (Liu et al., 2023). The distribution
83	and composition of microorganisms can be driven by the spatial-temporal
84	heterogeneity of geochemical factors, climate, and temperature (Liang et al., 2020; Yi
85	et al., 2022). However, most studies have only focused on a single microbial
86	component, i.e., bacteria (Liu et al., 2019a; Sun et al., 2018), fungi (Liu et al., 2022b;
87	Suting and Olivia Devi, 2021), or archaea (Chen et al., 2021; Mendez-Garcia et al.,
88	2015). Bacterial, fungal, and archaeal communities can contribute to the
89	transformation of metal(loid) speciations and the degradation of flotation reagents in
90	the co-contamination nonferrous mine environment. Intrinsic linkages between
91	assembly processes and co-occurrences of bacteria, fungi, and archaea could facilitate
92	the management of microorganisms for better provision of ecosystem services.
93	However, to our knowledge, the co-occurrence of overall microbial assemblages
94	including bacterial, fungal, and archaeal communities in tailings has not been well
95	investigated.
96	To address this research gap, a study was conducted at a nonferrous mine tailing
97	site with As/Pb/Zn co-contaminated in a Dabaoshan mine-impacted area (see
98	Supplementary Information Fig. S1 and Table S1). We hypothesize here that: (1) the
99	assembly processes of bacterial, fungal, and archaeal communities are influenced by
100	various factors, including both biotic and abiotic elements, and (2) microbiological

101 communities with lower levels of species richness show greater linkages between species. We analyzed the samples collected from the Dabaoshan As/Pb/Zn 102 103 mine-impacted area in a typical mountain mining area of South China. The objectives of this study were to (1) evaluate the diversity, structure, and composition of bacterial, 104 fungal, and archaeal taxa in tailings; (2) reveal the ecological assembly processes and 105 co-occurrence patterns of the three domain taxa under the long-term metal(loid)s 106 107 co-contamination; and (3) explore the potential functional metabolism of taxa, which could be used for the management of microbial resources. This study provides new 108 109 insights for studying community ecology, predicting responses to environmental changes, and designing strategies for microorganism management and site restoration. 110

111

2.

Materials and methods

112 2.1 Site description, sampling, and physical-chemical analyses

The Dabaoshan mining area is located in the northern Guangdong province 113 (southern China) and Lingnan mountain region with a hilly landform (24°30'01" -114 115 24°35′26″ N, 113°41′53″ - 113°46′40″ E, Fig. S1). The Dabaoshan mine, a typical 116 mountainous mining area, is the largest in South China (Wang et al., 2019). It is a large polymetallic mine composed mainly of Fe and Cu. It has been mined 117 118 extensively since the 1970s, and most of the metal ores are S-containing ores such as 119 pyrite, pyrrhotite, and chalcopyrite, which are important for the generation of acid mine drainage (Bao et al., 2018). The upper part of the polymetallic deposit was a 120 weathered and leached limonite, the middle part was layered siderite, and the lower 121 122 part was Cu, Pb, Zn, Fe, and S deposits, and porphyry Mb and Mb polymetallic 123 deposits (Luo et al., 2021). The tailings site had been used for open storage of Pb-Zn 124 or Fe smelting slag for almost 30 years and was abandoned for almost 20 years. The total amount of various solid wastes is over 9 million tons. 125

126 The sampling area covers a total surface area of 0.47 ha (Fig. S1). This area was selected based on previous physical-chemical characterization studies (Zhang et al., 127 128 2019), and has been undergoing natural attenuation for almost 20 years. The sampling area was divided into five general sub-areas, which were divided along the directions 129 of the surrounding LiWu river (Fig. S1) and showed different physical-chemical 130 properties characteristics (Table S1). Due to the irregular terrain with high 131 132 heterogeneity of tailings, a random sampling strategy was adopted collecting composite samples by nested sampling within a site. Composite samples using a 133 134 nested sampling design within a site accounted for environmental heterogeneity and were reasonably reliable for the evaluation of the microbial diversity variation at a 135 small scale (Liu et al., 2019). 136

For each sub-area, 13 samples were collected in December 2021 based on a 137 squared-figure sampling design. Samples were then combined and homogenized to 138 139 produce a composite sample to evaluate variations of bacteria, fungi, and archaea communities. A total of five composite samples were finally harvested after field 140 141 sampling. All composite samples were immediately kept on ice (at 4°C) and delivered to the China University of Geosciences (Beijing) within 48 h of sampling. Samples 142 for physical-chemical analysis were air-dried and sieved at 100-mesh size (0.149 mm, 143 US standard). 144

The detection of pH was done following the procedure of the China National Agricultural Technology Extension Center (2006). After digestion in a microwave with HNO₃-HCl-HF (5:3:2, v/v/v, GR), the concentrations of metal(loid)s were measured by inductively coupled plasma-mass spectrometry (ICP-MS). More detailed information for the measurements of pH and metal(loid)s concentrations was previously described by Liu *et al.* (2021). The mineralogical composition of the

151	sample was determined using a scanning electron microscope (SEM) and energy
152	dispersive spectroscopy (EDS) spectrometer analysis, combined with phase analysis
153	of X-ray diffraction (XRD) and X-ray fluorescence (XRF). For microorganism
154	analysis, samples from each site were stored at -80 °C for further DNA extraction and
155	Miseq sequencing.
156	2.2 Amplification, MiSeq sequencing, and data processing
157	Total genomic DNA was extracted from ~ 10.0 g of each tailing sample using a
158	FastDNA® spin kit for soil (MP, Biomedicals, USA). The extracted DNA was
159	subjected to PCR amplification using the primer sets of: 1) ArBa515F
160	(GTGCCAGCMGCCGCGGTAA) and 806R (GGACTACHVGGGTWTCTAAT),
161	targeting the V3-V4 region of bacterial 16S rRNA gene (Liu et al., 2023); 2) ITS1-F
162	(CTTGGTCATTTAGAGGAAGTAA) and ITS2-R
163	(GCTGCGTTCTTCATCGATGC), targeting the fungal genomic ITS region (Liu et
164	al., 2022c); 3) 524F10extF (TGYCAGCCGCCGCGGTAA) and Arch958RmodR
165	(YCCGGCGTTGAVTCCAATT), targeting the V3-V4 region of archaeal genomic
166	gene (Yi et al., 2019). Polymerase chain reaction (PCR) reaction (20 µL) was carried
167	out containing 10 μL of 2×Pro Taq, 0.8 μL of forward/reverse primers (5 μM), 10
168	$ng/\mu L$ of extracted template DNA, and double-distilled water. The PCR reaction was
169	performed on an ABI GeneAmp® 9700 Thermal Cycler with the procedures: initial
170	denaturation (3 min at 95°C), followed by 27 cycles of 30 s at 95°C, annealing 30 s
171	(at 55°C for bacteria, 55°C for archaea, and 50°C for fungi), and extension (45 s at
172	72°C), and a final extension (10 min at 72°C). This reaction was carried out (in
173	triplicate) for each composite sample, and then these samples were mixed into a new
174	PCR composite sample for sequencing. Sequencing was conducted on an Illumina
175	MiSeq platform at Majorbio Bio-Pharm Technology Co., Ltd (Shanghai, China).

176 The acquired sequences were filtered, and chimeric sequences were removed using the USEARCH7-uparse clustering algorithm. Sequences were then split into 177 operational taxonomic units (OTUs) at a 97% similarity level according to 70% 178 classification confidence as previously described (Mamet et al., 2017; Liu et al., 179 2019a). All raw data were trimmed and filtered using fastp software (v0.19.4) by 180 181 filtering the reads below 50bp and reads with nitrogenous base. The fast length 182 adjustment of short reads (FLASH) software was used for merging the paired-end reads of raw sequences. Sequences of bacterial/archaeal, and fungal were assigned to 183 184 taxonomic based on the taxonomy database of silva138/16s and unite8.0/its fungi, respectively. The sequence read archive accession number for the sequences is 185 SUB13926409. 186

187 2.4 Statistical analyses

To determine the differences in alpha-diversities of bacterial, fungal, and 188 189 archaeal communities, analyses based on the Wilcoxon test were calculated using 190 OTUs tables resampled to a minimum number of sequences from each sample (39,922 for bacteria, 72,629 for fungi, and 42,962 for archaea). In present study, p < 1000191 192 0.05 is considered statistically significant. To estimate the beta-diversity of bacterial, fungal, and archaeal communities, non-metric multidimensional scaling (NMDS) was 193 194 conducted based on the Bray-Curtis dissimilarity algorithms. The Partial Mantel test determined the correlations between compositional and environmental data based on 195 Euclidean distances (Sunagawa et al., 2015). BIOENV analysis was used to determine 196 197 the combined effects of physical-chemical parameters on the distribution of microbial 198 communities. The incidence-based (Raup-Crick) dissimilarity indices (β_{RC}) were 199 computed to determine whether communities were stochastically or deterministically 200 assembled. The neutral community model was constructed to evaluate the

201 contribution of neutral processes in community structure as described by others (Sloan et al., 2006). The Levins' niche breadth index for meta-communities was 202 203 estimated to reveal the patterns of meta-communities sorting and dispersal limitation and their adaptability to the contaminated tailings. A high breadth index for a given 204 community indicates its wide habitat niche breadth. The wider the species niche, the 205 species is less specialized and more metabolically flexible. Co-occurrence network 206 207 analyses of bacterial, fungal, and archaeal communities were conducted by Gephi software (v0.9.2) using the Frucherman Reingold algorithm as described by others 208 209 (Han et al., 2017). The degree of the node of the co-occurrence network was assessed by the number of nodes connected directly to that node. The more lines on the node, 210 the higher the degree, which indicates the intensity of correlation between the species 211 212 and other species.

213 To predict the potential functions of bacterial and archaeal communities, the 214 Phylogenetic Investigation of Communities by Reconstruction of Unobserved States (PICRUSt2) was used to reveal the functions encoded in communities based on the 215 216 MetaCyc database. The weighted nearest sequenced taxon index (NSTI) was calculated to assess the accuracy of PICRUSt2 analysis (Langille et al., 2013). Kyoto 217 Encyclopedia of Genes and Genomes (KEGG) databases (e-value cut-off 10⁻⁵) were 218 used for functional annotation. Significant differences in KOs between bacterial and 219 archaeal communities were analyzed based on the independent samples T-test. To 220 221 identify different functional groups within fungal communities, a recently developed 222 open annotation tool (FunGuild, Fungi Functional Guild) was used for the assignment of fungal communities (Nguyen et al., 2016). Redundancy analysis was used to 223 224 examine the correlations between KOs/Guilds and physical-chemical parameters based on a weighted normalized unifrac distance algorithm. All the analyses were 225

done using R software (v 3.4.1) unless otherwise stated.

227

228 **3.** Results and discussion

229	3.1 The morphological characteristics of main mineral grains
230	The pH in the five studied samples ranged from 4.03 to 6.56 (Table S1), being
231	higher than the reported abandoned tailings (Liu et al., 2019b; Liu et al., 2021).
232	Generally, the heavy mineral fractions have typical metal(loid) concentrations that are
233	one order of magnitude greater, indicating that the majority of the contaminants are
234	likely bonded to high-density phases (Tuhý et al., 2020). The metal(loid)
235	concentration (mg/kg) in the mineral fractions were in the following ranges: As (from
236	2180 to 2810), Fe (72900 - 97900), Pb (2800 - 4060), and Zn (1260 - 2220) (Table
237	S1). The levels of As, Fe, Pb, and Zn were from 1.36 to 17.98 times higher than the
238	soil environmental quality standard (GB15628-1995 and GB36600-2018).
239	Presumably, this contamination followed the release of metal(loid)s from smelter
240	tailing after > 30 years of abandonment (Alakangas et al., 2010). According to the
241	ICP-MS analysis, the major potential toxicants were As, Pb, and Zn, resulting in
242	metal(loid) pollution in the Dabaoshan mine-impacted area. Correlation analysis
243	between metal(loid)s showed that As, Pb, Sb, and Zn had a significant positive
244	correlation with each other ($r = 0.878 - 0.978$; $p < 0.05$ or $p < 0.01$; Table S2) in the
245	studied sites. As well, Cr had a high correlation coefficient with Cu ($r = 0.916$; $p <$
246	0.05; Table S2). Results suggested that the elements had the same source, with similar
247	physical-chemical properties.
248	The XRD analysis indicated that samples were predominantly composed of quartz,

- 249 manganese copper oxide, Iwakiite, Celadonite, and Magnesium iron oxide (Fig. 1).

250	These five minerals, except quartz and Iwakiite, were often observed in the gangue
251	minerals. Some very complex minerals were also present as other minor phase forms
252	(Fig. 1). The presence of minor mineral phases may correspond to the
253	high-temperature amorphous and nanocrystalline phases produced during the smelting
254	and refining operations (Tuhý et al., 2020; Zhu et al., 2021). Representative
255	SEM-EDS images of the typical minerals are shown in Figure 1.
256	< Insert Fig. 1 >
257	The main minerals presented as irregular large particles and were composed of
258	various mineral grain aggregates. Moreover, the elemental composition (%) of tailings
259	samples consisted mainly of C (from 5.35 to 33.85), O (40.33 - 61.91), P (0.28 - 1.87),
260	Si (5.00 - 21.94), and S (0.15 - 2.11) (Table S3). The major metals were Al (6.21 -
261	17.84), As (0.11 - 1.36), Fe (1.00 - 38.96), Pb (0.16 - 4.47), and Zn (0.09 - 1.61), as
262	confirmed by XRF analysis (Table S4). It is likely that As and Zn participated in the
263	silicate structure (Zhu et al., 2021). These results differed from data from samples
264	collected from Namibian mining/smelting-polluted soils (Tuhý et al., 2020). Such
265	different mineral structures are probably due to different mining/smelting processes
266	adapted to the ore grade and the target extracted metals (Alakangas et al., 2010; Liu et
267	al., 2019a,2020; Tuhý et al., 2020).
268	3.2 Characteristics of microbial communities
269	A total of 31 bacterial (1042 OTUs), 10 fungal (328 OTUs), and 3 archaeal (70
270	OTUs) phyla were obtained, which are consistent with earlier metagenomic analyses
271	showing that ~ 97% of microorganisms in tailings are assigned to bacteria (Liu <i>et al.</i> ,

- 272 2023). The microbial diversity, relative abundance, and phylogenetic diversity
- 273 following down-weighting changed as follows: bacteria, fungi, and archaea (Fig. 2a).

274	The boneh and coverage estimates indicated that there would be no additional
275	observed OTUs for an additional level of sampling (coverage index $>$ 99.87%). There
276	were differences in alpha-diversity indices (such as Shannon, Simpson, Chao1, ace,
277	and coverage) among bacterial, fungal, and archaeal communities ($p < 0.05$). The
278	distributions of OTUs based on BIOENV analysis appeared strongly driven by the
279	combination of pH, Pb, and Zn (bacteria OTUs, $r = 0.77$), Fe and Pb (fungi OTUs, $r =$
280	0.77), and Fe and Pb (archaea OTUs, $r = 0.37$) (Table S5). These results suggested
281	that physical-chemical parameters influenced the distribution of the OTUs from the
282	different microbial domains, which was consistent with other studies showing that the
283	dynamics of physical-chemical parameters as well as their complex combinations can
284	drive the microbial structure (Mamet et al., 2017; Yi et al., 2022).
285	< Insert Fig. 2 >
286	Among the 31 bacterial phyla, Pseudomonadota (25.3% - 38.6%), Acidobacteriota
287	
	(0.62% - 18.3%), and <i>Nitrospirota</i> $(0.16% - 23.9%)$ dominated the tailings sites (Fig.
288	 (0.62% - 18.3%), and <i>Nitrospirota</i> (0.16% - 23.9%) dominated the tailings sites (Fig. 2b). <i>Pseudomonadota</i> and <i>Acidobacteriota</i> are common phyla in tailings from
288	2b). Pseudomonadota and Acidobacteriota are common phyla in tailings from
288 289	2b). <i>Pseudomonadota</i> and <i>Acidobacteriota</i> are common phyla in tailings from different locations (Liu <i>et al.</i> , 2018). <i>Nitrospirota</i> includes only three valid and
288 289 290	2b). <i>Pseudomonadota</i> and <i>Acidobacteriota</i> are common phyla in tailings from different locations (Liu <i>et al.</i> , 2018). <i>Nitrospirota</i> includes only three valid and published genera, harboring potentially dissimilatory sulfur metabolisms (Umezawa
288 289 290 291	2b). <i>Pseudomonadota</i> and <i>Acidobacteriota</i> are common phyla in tailings from different locations (Liu <i>et al.</i> , 2018). <i>Nitrospirota</i> includes only three valid and published genera, harboring potentially dissimilatory sulfur metabolisms (Umezawa <i>et al.</i> , 2020). In the fungal communities, <i>Ascomycota</i> and <i>Basidiomycota</i> accounted
288 289 290 291 292	2b). <i>Pseudomonadota</i> and <i>Acidobacteriota</i> are common phyla in tailings from different locations (Liu <i>et al.</i> , 2018). <i>Nitrospirota</i> includes only three valid and published genera, harboring potentially dissimilatory sulfur metabolisms (Umezawa <i>et al.</i> , 2020). In the fungal communities, <i>Ascomycota</i> and <i>Basidiomycota</i> accounted for > 95.2% of the sequences across all tailings (Fig. 2c). These fungal phyla are
288 289 290 291 292 293	2b). <i>Pseudomonadota</i> and <i>Acidobacteriota</i> are common phyla in tailings from different locations (Liu <i>et al.</i> , 2018). <i>Nitrospirota</i> includes only three valid and published genera, harboring potentially dissimilatory sulfur metabolisms (Umezawa <i>et al.</i> , 2020). In the fungal communities, <i>Ascomycota</i> and <i>Basidiomycota</i> accounted for > 95.2% of the sequences across all tailings (Fig. 2c). These fungal phyla are dominant in various environments, such as soil (Moussa <i>et al.</i> , 2017) and lead-zinc
288 289 290 291 292 293 294	2b). <i>Pseudomonadota</i> and <i>Acidobacteriota</i> are common phyla in tailings from different locations (Liu <i>et al.</i> , 2018). <i>Nitrospirota</i> includes only three valid and published genera, harboring potentially dissimilatory sulfur metabolisms (Umezawa <i>et al.</i> , 2020). In the fungal communities, <i>Ascomycota</i> and <i>Basidiomycota</i> accounted for > 95.2% of the sequences across all tailings (Fig. 2c). These fungal phyla are dominant in various environments, such as soil (Moussa <i>et al.</i> , 2017) and lead-zinc tailings (Jia <i>et al.</i> , 2021). Archaeal communities were dominated by
288 289 290 291 292 293 294 295	2b). <i>Pseudomonadota</i> and <i>Acidobacteriota</i> are common phyla in tailings from different locations (Liu <i>et al.</i> , 2018). <i>Nitrospirota</i> includes only three valid and published genera, harboring potentially dissimilatory sulfur metabolisms (Umezawa <i>et al.</i> , 2020). In the fungal communities, <i>Ascomycota</i> and <i>Basidiomycota</i> accounted for > 95.2% of the sequences across all tailings (Fig. 2c). These fungal phyla are dominant in various environments, such as soil (Moussa <i>et al.</i> , 2017) and lead-zinc tailings (Jia <i>et al.</i> , 2021). Archaeal communities were dominated by <i>Thermoplasmatota</i> (56.6%) and <i>Crenarchaeota</i> (43.3%) phyla (Fig. 2d). Evidence

299 and tailings types. Thermoplasmatota and Crenarchaeota, which harbor aerobic respiration and acid tolerance genes, could contribute to the indigenous microbial 300 301 genetic repertoire to expand into a new habitat (Brochier-Armanet *et al.*, 2008; Sheridan *et al.*, 2022). Also, there are few studies on the composition and structure of 302 the archaeal communities in metal(loid) tailings. In the present study, most of the 303 sequences could not be identified for bacteria (54.2%), fungi (26.1%), and archaea 304 305 (44.4%) (Fig. 2b-d). The microbial identification described here was lower than that reported for other tailings such as Sb-rich or multi-contaminated nonferrous 306 307 metal(loid) tailings dumps (Liu et al., 2019b; Xiao et al., 2016). Such observation suggests that a vast microbial population in tailings remains under-exploited; their 308 exploration would benefit bioremediation and environmental management (Liu et al., 309 310 2019a).

311 3.3 Potential processes governing the microbial assemblage

We also explored the microorganism taxonomic classifications and their relative distributions in tailings. The NMDS ordination analysis based on Bray-Curtis similarity distance assessed the beta-diversity of the bacterial, fungal, archaeal, and all microbial communities in tailings (Fig. 3a-d). Bacterial and fungal communities were only detected in four sampling sites except at the T2 site (Fig. 2b,c), and tailing sites (T3 and T5) with a pH > 5 were compared to that < pH 5 (T1 and T4) (Fig. 3a,b).

318 < Insert Fig. 3 >

The pH plays a critical role in affecting the abundance and distribution of microbes (Chen *et al.*, 2014). Unexpectedly, archaeal communities were detected in five sites, including the T2 sampling site (Fig. 2d), which was distant from the other sites (Fig. 3c). Also, the distribution of bacterial and fungal communities was more similar to

323	each other than that of archaeal communities ($p = 0.018$, stress = 0.073, permutations
324	= 999; Fig. 3d). The environmental factors driving the relationships between the three
325	domains of life were examined based on Mantel test (Fig. 3b). Overall, the Cu, Pb,
326	and Sb contents were the major factors correlating with the abundance distribution of
327	bacteria, fungi, and archaea ($p < 0.05$; Fig. 3b), whereas the pH, Fe, and Zn contents
328	were not correlated ($p > 0.05$; Fig. 3b). Such observation probably reflects the
329	dissimilarity distribution of OTUs among the sites, suggesting that the microbial
330	composition exhibits habitat-specific patterns. This confirms the possibility that the
331	distribution and composition of microbial communities are changed by dynamic and
332	rapidly changing conditions, likely caused by anthropogenic activity-induced stresses,
333	temperature, oxygen, salinity, latitude, and seasonal changes (Cabral et al., 2016;
334	Cravo-Laureau et al., 2017; Giloteaux et al., 2013; Pringault et al., 2008).
335	Nevertheless, in natural environments, the composition and distribution of
336	microorganisms interact with both biotic and abiotic components (Cravo-Laureau et
337	al., 2017). Network analysis showing the co-occurrence abundance of members of the
338	three domains of life indicated that Mucilaginibacter, Cladophialophora, and
339	Candidatus Nitrosotalea were found as Specialists, being the main contributing
340	genera (Fig. 4).
341	< Insert Fig. 4 >

It is also worth mentioning that co-occurrence analysis identified the rare taxa of *Mucilaginibacter* and *Cladophialophora* (< 1.79%; Fig. 2b,c) identified as Specialist,
corresponding to keystone taxa organizing the microbial assemblage in tailings.
Recent studies explored that keystone taxa have a pivotal role in driving microbial
structure and functioning (Banerjee *et al.*, 2018; Herren and McMahon, 2018). Both *Mucilaginibacter* and *Cladophialophora* contain members resistant to potential toxic

metal(loid)s and can adapt to contaminated environments (Taleski et al., 2020; 348 Vasconcelos et al., 2021). Additionally, the dominated archaeal members of 349 Candidatus Nitrosotalea (16.2% - 70.6%; Fig. 2d) were also affiliated with keystone 350 taxa. Candidatus Nitrosotalea, an obligate acidophilic ammonia oxidizer, contains 351 genes encoding predicted potential pH homeostasis mechanisms (Lehtovirta-Morley 352 et al., 2016). Thus, our results revealed that both rare and abundant taxa contribute to 353 354 ecosystem stability and function, which is consistent with previous reports in coastal systems (Hugoni et al., 2013). 355

To define the relative importance of deterministic and stochastic processes in 356 shaping microbial community structure incidence-based (Raup-Crick) beta-diversity 357 (β_{RC}) tests were conducted (Fig. 5a). The mean values of β_{RC} were close to |1| for the 358 three domains of life, indicating deterministic processes control microbial 359 360 assemblages. For the bacterial communities, the deterministic processes favored dissimilar communities, whereas for archaeal and fungal communities, the 361 deterministic assemblage processes produced more similar communities than 362 363 expected by chance. However, neutral community model analysis revealed a negligible degree of stochastic processes (Fig. 5b and Fig. S2), confirming its minor 364 role in the assembly of microbial communities. In addition, fungal communities 365 demonstrated wider niche breadths than the archaeal and bacterial communities (Fig. 366 5c), indicating higher fungal metabolic flexibility and redundancy. A possible 367 explanation is that the Dabaoshan mine-impacted area is a unique habitat due to 368 long-term abandonment. This As, Pb, and Zn co-contamination resulted in specific 369 environmental filtering that influences the niche breadth such as abiotic conditions, 370 371 biotic interactions, or geographical ranges (Malard et al., 2021).

372 < Insert Fig. 5 >

- 373 3.4 Potential metabolism and predicted functions
- 374 3.4.1 Metal-related functions of bacterial and archaeal communities

375 The bacterial and archaeal metabolic potentials were inferred by PICRUSt2 analysis (Fig. S3). The obtained NSTI values for both bacterial and archaeal 376 communities were low (0.00 - 0.36; Table S6), and the mean fraction of sequences 377 used in PICRUSt2 prediction were > 99.89% (Table S6), indicating that the prediction 378 was accurate (Douglas et al., 2019; Langille et al., 2013). The extremely high 379 concentrations of As, Fe, Pb, and Zn in the studied tailings likely enriched the 380 381 abundance of metal-resistance genes during the long term (Table S1) compared to short-term exposures (Liu et al., 2021). Among the 6779 (for bacterial community) 382 and 3145 (for archaeal community) KOs, 23 metal-related KOs were shared for 383 bacterial and archaeal communities (Fig. S3; Table S7 and S8). Relative abundances 384 of KOs were related to arsenite transporter (K03325), arsenate reductase (K03741), 385 386 and Fe-S cluster assembly proteins (K09013-9015) differed between bacterial and archaeal communities (p < 0.05; Fig. 6a). 387 < Insert Fig. 6 >388 389 It was noteworthy that the detected arsenate reductase and arsenite transporter could

390 reduce As^{5+} to As^{3+} to be retained in the bacterial cell, released into the air, or both

391 (Rahman et al., 2021). Although the expression of KO genes related to arsenate

respiratory reductase (*arr*) may not be strictly anaerobic (Jia *et al.*, 2014), the KOs

393 were not revealed by PICRUSt2 here (Fig. S3). Microorganisms harboring arr genes

- 394 can use arsenate as a terminal electron acceptor for respiration in cell periplasm
- 395 (Bhattacharjee and Rosen, 2000). Thus, a proportion of microorganisms should be
- 396 active for arsenic detoxification in the studied sites. The KOs related to Fe-S cluster

397	assembly protein were dominant for archaeal communities. The Fe-S cluster assembly
398	could traffic the toxic iron and sulfide to the target metalloproteins to maintain the
399	Fe-S homeostasis (Chahal et al., 2009). The shared KOs related to Co-Zn-Cd efflux
400	system protein (K16264) and arsenite/tail-anchored protein-transporting ATPase
401	(K01551) were also detected (Tables S7 and S8). The arsenite/tail-anchored
402	protein-transporting ATPase could couple with arsenic pump membrane protein for
403	the cellular expulsion of arsenite or antimonite (Bhattacharjee and Rosen, 2000).
404	Additionally, specific KOs between bacterial and archaeal communities were also
405	detected (Fig. S3 and Table S7). The distinct distribution of these predicted functional
406	pathways was strongly correlated with As, Fe, and Pb contents ($r = 0.98$; Fig. 6b,c).
407	Additional contamination, whether organic or metallic/metalloid, could modify the
408	composition and function of microorganisms in natural habitats (Ning et al., 2020;
409	Mendez-Garcia et al., 2015). For bacterial taxa, specific KOs related to the
410	arsenate/arsenite/antimonite responsive transcriptional repressor (K03892), F-type
411	H ⁺ -transporting ATPase subunit <i>b</i> (K02108 - K02115), Fe ³⁺ transporters (K02010,
412	K02011, and K02012), and metal efflux systems (K15726, K07787) showed high
413	relative abundance (Fig. S3a). The KOs related to Fe ³⁺ transport and metal efflux
414	could mediate resistance to Co^{2+} , Zn^{2+} , Cd^{2+} , and Fe^{3+} and function as a cation/proton
415	antiport for the removal of cellular cations (Cabral et al., 2016). Given the presence of
416	several metal-efflux pumps and metal-regulated gene expression in tailings, these
417	processes may be crucial in the detoxification of metals (Maynaud et al., 2014; Ren et
418	al., 2017). For archaeal taxa, the dominant KOs related to arsenite/tail-anchored
419	protein-transporting ATPase (K01551) were specific to the Dabaoshan As/Pb/Zn
420	mine-impacted area (Fig. S3b and Table S8). To adapt to the extreme tailings
421	environment, microorganisms harbored specific functions known as essential for the

422 biogeochemical cycling and biodegradation of pollutants (Cravo-Laureau *et al.*,
423 2017).

424 3.4.2 Functional prediction of fungal communities

425	We assigned fungal OTUs into specific ecological guilds based on FUNGuild
426	(Fig. S4a). Three ecological guilds (pathogens, symbiotrophs, and saprotrophs)
427	accounted for \sim 44.5% of all the fungal OTUs (Fig. S4a). It was surprising to detect
428	relatively high numbers of animal pathogens and soil saprotrophs in the studied
429	tailings (Fig. S4a). The animal pathogens always showed a high abundance in the
430	forest or soil system with different degrees of residency: permanent, periodic,
431	transient, and incidental (Samaddar et al., 2021). The relatively high abundance of
432	animal pathogens seen here was likely introduced anthropogenically or after surface
433	runoff or aerial disposition. Soil saprotrophs were the key fungi in the decomposition
434	of recalcitrant organic C, conducting biogeochemical cycles of key nutrients (Liu et
435	al., 2022c). Correlation analyses using the geochemical parameters showed that the
436	distribution of functional fungal guilds, such as soil saprotroph was correlated with
437	concentrations of As, Fe, and Pb ($p < 0.05$; Fig. S4c). Such observation further
438	supports that deterministic processes are the most important process driving fungal
439	distributions in tailings. Also, the newly updated PICRUSt2 software was utilized to
440	explore the functional features of fungal communities (Fig. S4b). The relevant
441	antioxidant enzymes, such as catalase, glucose-6-phosphate dehydrogenase,
442	glutathione reductase, peroxidase, and superoxide dismutase were selected from the
443	functional predictions (Fig. S4b and Table S9). These metal antioxidant enzymes can
444	mitigate the membrane lipid peroxidation damage caused by metal stress, and
445	maintain the community stability (Azevedo et al., 2007; Garg and Kaur, 2013). These
446	antioxidant enzymes could enhance the coping mechanism to metal-induced oxidative

stress in As/Pb/Zn contamination tailings. Thus, the functional fungal taxa adapting to 447 metal stress may be potential candidates for tailings restoration. Restoration based on 448 449 indigenous sulfate-reducing bacteria consortium has been applied to the maintenance and stabilization of metal(loid)s in tailings (Liu et al., 2019a; Li et al., 2022). 450 Microorganisms inhabiting mine tailings require specific metabolic strategies for their 451 survival and may hold potential resources for future pollution cleanup strategies. 452 453 Effective in situ bioremediation will rely on an in-depth understanding of the function of the bacterial communities, especially the abundant and metabolically active 454 455 phylotypes.

456 **5.** Conclusions

457 The present study provides new insight into the co-occurrence patterns of bacteria, fungi, and archaea communities in co-contaminated typical metal(loid) 458 tailings after 20 years of abandonment. The combined mineralogy analyses revealed 459 460 that As, Pb, and Zn were the major toxicants. The microbial distribution patterns 461 indicated that the assemblages of bacterial, fungal, and archaeal taxa were influenced by the metal(loid)s (including Cu, Pb, and Sb), which suggests that deterministic 462 463 processes play a key role in shaping microbial community assemblages. The microbial community arranges around keystone taxa such as members of 464 Mucilaginibacter, Cladophialophora, and Candidatus Nitrosotalea genera. The 465 PICRUSt analysis showed that specific functional KOs attested to the distinct roles of 466 467 bacteria and archaea communities prevailing in the metal detoxification of tailings, such as As⁵⁺. The relevant antioxidant enzymes of fungi taxa (catalase and glutathione 468 reductase) could relieve metal-induced oxidative stress. To the best of our knowledge, 469 470 the present study provides, for the first time, new insight into how microbial 471 communities (including Bacteria, Archaea, and Fungi) respond to typical As/Pb/Zn

472	mine tailings. Such emerging technologies are applicable for the future restoration of
473	soils co-contaminated with metal(loid)s from mine tailings.
474	
475	Credit author statement
476	Jian-li Liu: Samples collecting, Data Analysis, Writing - original draft; Jun Yao:
477	Writing-Reviewing and Editing, and Validation; Ruofei Li: Samples collecting;
478	Houquan Liu and Jun-jie Zhu: Morphological analysis of main mineral grains;
479	Geoffrey Sunahara and Robert Duran: Writing - Review & Editing.
480	
481	Declaration of competing interest
482	The authors declare that no conflict of financial interest or personal relationships
483	exists in the submission of this manuscript.
484	Data availability
485	Data will be made available on request.
486	
487	Acknowledgments
488	This work is supported in part by grants from projects of the Major National R &
489	D Projects For the Chinese Ministry of Science and Technology (2020YFC1807600),
490	and the National Natural Science Foundation of China (42007289), the 111 Project
491	(B21017), the 1000-Talents Plan Project (WQ2017110423), and the Fundamental
492	Research Funds for the Central Universities (53200759777).
493	
494	Appendix A. Supporting information
495	Supplementary data related to this article can be found on the website of Science of
496	the Total Environment.
497	

498 **References**

499 500 501	 Alakangas L., Ohlander B., Lundberg A., 2010. Estimation of temporal changes in oxidation rates of sulphides in copper mine tailings at Laver, Northern Sweden. <i>Sci. Total Environ</i>. 408, 1386-1392. https://doi.org/10.1016/j.scitotenv.2009.11.005
502 503 504	Azevedo M.M., Carvalho A., Pascoal C., Rodrigues F., Cássio F., 2007. Responses of antioxidant defenses to Cu and Zn stress in two aquatic fungi. <i>Sci Total Environ</i> . 377(2-3), 233-43. https://doi.org/10.1016/j.scitotenv.2007.02.027
505 506 507	Banerjee S., Schlaeppi K., van der Heijden, M.G.A., 2018. Keystone taxa as drivers of microbiome structure and functioning. <i>Nat. Rev. Microbiol.</i> 16, 567-576. https://doi.org/10.1038/s41579-018-0024-1
508 509 510 511	 Bao Y., Guo C., Lu G., Yi X., Wang H., Dang Z., 2018. Role of microbial activity in Fe(III) hydroxysulfate mineral transformations in an acid mine drainage-impacted site from the Dabaoshan Mine. <i>Sci Total Environ</i>. 616-617, 647-657. https://doi.org/10.1016/j.scitotenv.2017.10.273
512 513	Bhattacharjee H., Rosen B.P., 2000. Role of conserved histidine residues in metalloactivation of the <i>ArsA</i> ATPase. <i>Biometals</i> 13, 281-288. https://doi.org/10.1023/a:1009200215328
514 515 516	Brochier-Armanet C., Boussau B., Gribaldo S. Forterre P., 2008. Mesophilic crenarchaeota: Proposal for a third archaeal phylum, the <i>Thaumarchaeota</i> . <i>Nat. Rev. Microbiol.</i> 6, 245-252. https://doi.org/10.1038/nrmicro1852
517 518 519 520	Bruneel O., Pascault N., Egal M., Bancon-Montigny C., Goni-Urriza M.S., Elbaz-Poulichet F., Personné JC., Duran R., 2008. Archaeal diversity in a Fe-As rich acid mine drainage at Carnoules (France). <i>Extremophiles</i> 12, 563-571. https://doi.org/10.1007/s00792-008-0160-z
 521 522 523 524 525 	 Cabral L., Júnior G.V.L., Pereira De Sousa S.T., Franco Dias A.C., Cadete L.L., Dini Andreote F., Hess M., de Oliveira V.M., 2016. Anthropogenic impact on mangrove sediments triggers differential responses in the heavy metals and antibiotic resistomes of microbial communities. <i>Environ. Pollut.</i> 216, 460-469. https://doi.org/10.1016/j.envpol.2016.05.078
526 527 528	Chahal H.K., Dai Y., Saini A., Ayala-Castro C., Outten F.W., 2009. The <i>SufBCD</i> Fe-S scaffold complex interacts with <i>SufA</i> for Fe-S cluster transfer. <i>Biochemistry</i> 48, 10644-10653. https://doi.org/10.1021/bi901518y
529 530	Chen Y.T., Li J.T., Chen L.X., Hua Z.S., Huang L.N., Liu J., Xu B.B., Liao B., Shu W.S., 2014. Biogeochemical processes governing natural pyrite oxidation and release of acid

- 531 metalliferous drainage. *Environ. Sci. Technol.* 48, 5537-5545.
- 532 https://doi.org/10.1021/es500154z
- 533 Chen Z., Liu W., Zhong X., Fei Y., He H., Ding K., Chao Y., Tang Y., Wang S., Qiu R., 2021.
- 534 Genome- and community-level interaction insights into the ecological role of archaea in
- rare earth element mine drainage in South China. *Water Res.* 201, 117331.
- 536 https://doi.org/10.1016/j.watres.2021.117331
- 537 Cravo-Laureau C., Cagnon C., Lauga B., Duran R., 2017. Microbial Ecotoxicology. Springer
 538 International Publishing, Switzerland. https://doi.org/10.3389/fmicb.2020.01342
- Douglas G.M., Maffei V.J., Zaneveld J., Yurgel S.N., Brown J.R., Taylor C.M., Huttenhower
 C., Langille M.G.I., 2019. PICRUSt2: an improved and extensible approach for
- 541 metagenome inference. *bioRxiv* http://dx.doi.org/10.1101/672295
- Frenk S., Hadar Y., Minz D., 2018. Quality of irrigation water affects soil functionality and
 bacterial community stability in response to heat disturbance. *Appl. Environ. Microbiol.*84, e02087-17. https://doi.org/10.1128/AEM.02087-17
- Garg N. and Kaur H., 2013. Response of antioxidant enzymes, phytochelatins and glutathione
 production towards Cd and Zn stresses in *Cajanus cajan* (L.) Millsp. genotypes
 colonized by arbuscular mycorrhizal fungi. *J. Agron. Crop Sci.* 199, 118-133.
- 548 https://doi.org/10.1111/j.1439-037X.2012.00533.x
- 549 Giloteaux L., Duran R., Casiot C., Bruneel O., Elbaz-Poulichet F., Goñi-Urriza M., 2013.
- 550 Three-year survey of sulfate-reducing bacteria community structure in Carnoulès acid 551 mine drainage (France), highly contaminated by arsenic. *FEMS Microbiol. Ecol.*
- 552 83,724-737. https://doi.org/10.1111/1574-6941.12028
- Han Y., Wang J., Zhao Z, Chen J., Lu H., Liu G., 2017. Fishmeal application induces
 antibiotic resistance gene propagation in mariculture sediment. *Environ. Sci. Technol.* 51,
 10850-10860. https://doi.org/10.1021/acs.est.7b02875
- Herren C.M. and McMahon K.D., 2018. Keystone taxa predict compositional change in
 microbial communities. *Environ Microbiol.* 20, 2207-2217.
- 558 https://doi.org/10.1111/1462-2920.14257
- 559 Hudson-Edwards K., 2016. Tackling mine wastes. *Science* 352, 288-290.
- 560 http://doi.org/10.1126/science.aaf3354
- Hugoni M., Taib N., Debroas D., Domaizon I., Dufournel I.J., Bronner G., Salter I., Agogué
 H., Mary I., Galand P.E., 2013. Structure of the rare archaeal biosphere and seasonal
- dynamics of active ecotypes in surface coastal waters. *PNAS* 110, 6004-6009.

https://doi.org/10.1073/pnas.1216863110

- Jia T., Wang X., Guo T., Chai B., 2021. Litter decomposition of *Imperata cylindrica* in a
- 566 copper tailing areas with different restoration history: Fungal community dynamics and
- 567 driving factors. *Front. Microbiol.* 12, 780015.
- 568 https://doi.org/10.3389/fmicb.2021.780015
- Jia Y., Huang H., Chen Z., Zhu Y., 2014. Arsenic uptake by rice is influenced by
- 570 microbe-mediated arsenic redox changes in the rhizosphere. *Environ. Sci. Technol.* 48,

571 1001-1007. https://doi.org/10.1021/es403877s

- Langille M.G.I., Zaneveld J., Caporaso J.G., McDonald D., Knights D., Reyes J.A., Clemente
 J.C., Burkepile D.E., Vega Thurber R.L., Knight R., Beiko R.G., Huttenhower C., 2013.
 Predictive functional profiling of microbial communities using 16S rRNA marker gene
 sequences. *Nat. Biotechnol.* 31, 814-821. https://doi.org/10.1038/nbt.2676
- Latzel V., Allan E., Bortolini S.A., Colot V., Fischer M., Bossdorf O., 2013. Epigenetic
 diversity increases the productivity and stability of plant populations. *Nat. Commun.* 4,
 2875. https://doi.org/10.1038/ncomms3875
- Lehtovirta-Morley L.E., Sayavedra-Soto L.A., Gallois N., Schouten S., Stein L.Y., Prosser
 J.I., Nicola G.W., 2016. Identifying potential mechanisms enabling acidophily in the
 ammonia-oxidizing archaeon "*Candidatus Nitrosotalea devanaterra*." *Appl Environ Microbiol.* 82, 2608-2619. https://doi.org/10.1128/aem.04031-15
- Liang J., Liu J., Jia P., Yang T., Zeng Q., Zhang S., Liao B., Shu W., Li J., 2020. Novel
 phosphate-solubilizing bacteria enhance soil phosphorus cycling following ecological
 restoration of land degraded by mining. *ISME J.* 14, 1600-1613.
- 586 https://doi.org/10.1038/s41396-020-0632-4
- Li M., Yao J., Sunahara G., Hawari J., Duran R., Liu J., Liu B., Cao Y., Pang W., Li H., Li Y.,
 Ruan Z., 2022. Novel microbial consortia facilitate metalliferous immobilization in
 non-ferrous metal(loid)s contaminated smelter soil: efficiency and mechanisms. *Environ*
- 590 *Pollut.* 15, 120042. https://doi.org/10.1016/j.envpol.2022.120042
- 591 Liu B., Yao J., Chen Z., Ma B., Liu J., Li H., Zhu X., Li M., Cao Y., Pang W., Zhao C.,
- 592 Mihucz V.G., Duran R., 2022a. Unraveling ecological risk of As/Sb and other
- 593 metal(loid)s and fungal community responses in As/Sb smelting-intensive zone: A
- 594 typical case study of Southwest China. J. Clean. Prod. 338, 130525.
- 595 https://doi.org/10.1016/j.jclepro.2022.130525
- Liu B., Yao J., Ma B., Li S., Duran R., 2022b. Disentangling biogeographic and underlying
 assembly patterns of fungal communities in metalliferous mining and smelting soils. *Sci.*

598	Total Environ. 845, 157151. https://doi.org/10.1016/j.scitotenv.2022.157151
599	Liu J., Yao J., Duran R., Mihucz V.G., Hudson-Edwards K.A., 2019a. Bacterial shifts during
600	in-situ mineralization bio-treatment to non-ferrous metal(loid) tailings. Environ. Pollut.
601	255, 113165. https://doi.org/10.1016/j.envpol.2019.113165
602	Liu J., Yao J., Wang F., Ni W., Liu X., Sunahara G., Duran R., Jordan G., Hudson-Edwards
603	K.A., Alakangas L., Solevic-Knudsen T., Zhu X., Zhang Y., Li Z., 2018. China's most
604	typical nonferrous organic-metal facilities own specific microbial communities. Sci.
605	Rep-UK 8, 12570-12580. https://doi.org/10.1038/s41598-018-30519-1
606	Liu J., Yao J., Wang F., Min N., Gu J., Li Z., Sunahara G., Duran R., Solevic-Knudsen T.,
607	Hudson-Edwards K.A., Alakangas L., 2019b. Bacterial diversity in typical abandoned
608	multi-contaminated nonferrous metal(loid) tailings during natural attenuation. Environ.
609	Pollut. 247, 98-107. https://doi.org/10.1016/j.envpol.2018.12.045
610	Liu J., Yao J., Zhou D., Liu B., Liu H., Li M., Zhao C., Sunahara G., Duran R., 2023.
611	Mining-related multi-resistance genes in sulfate-reducing bacteria treatment of typical
612	karst nonferrous metal(loid) mine tailings in China. Environ. Sci. Pollut. R. 30,
613	104753-104766. https://doi.org/10.1007/s11356-023-29203-3
614	Liu J., Yao J., Zhu X., Zhou D., Duran R., Mihucz V.G., Bashir S., Hudson-Edwards K.A.,
615	2021. Metagenomic exploration of multi-resistance genes linked to microbial attributes
616	in active nonferrous metal(loid) tailings. Environ. Pollut. 273, 115667.
617	https://doi.org/10.1016/j.envpol.2020.115667
618	Liu S., García-Palacios P., Tedersoo L., Guirado E., van der Heijden M.G.A., Wagg C., Chen
619	D., Wang Q., Wang J., Singh B.K., Delgado-Baquerizo M., 2022c. Phylotype diversity
620	within soil fungal functional groups drives ecosystem stability. Nat. Ecol. Evol. 6,
621	900-909. https://doi.org/10.1038/s41559-022-01756-5
622	Lloyd C., 2023. Cultured microbial diversity of Parys mountain acidic site. PhD thesis.
623	School of Environmental and Natural Sciences, UK: Bangor University.
624	Luo C., Routh J., Luo D., Wei L., Liu Y., 2021. Arsenic in the Pearl River Delta and its
625	related waterbody, South China: occurrence and sources, a review. Geosci. Lett. 8, 12.
626	https://doi.org/10.1186/s40562-021-00185-9
627	Malard L.A., Mod H.K., Guex N., Broennimann O., Yashiro E., Lara E., Mitchell E.A.,
628	Niculita-Hirzel H., Guisan A., 2021. Comparative analysis of diversity and
629	environmental niches of soil bacterial, archaeal, fungal and protist communities reveal
630	niche divergences along environmental gradients in the Alps. Soil Biol. Biochem. 169,
631	108674. https://doi.org/10.1016/j.soilbio.2022.108674

- Mamet S.D., Lamb E.G., Piper C.L., Winsley T., Siciliano S.D., 2017. Archaea and bacteria
 mediate the effects of native species root loss on fungi during plant invasion. *ISME J.* 11,
 1261-1275. https://doi.org/10.1038/ismej.2016.205
- Maynaud G., Brunel B., Yashiro E., Mergeay M., Cleyet-Marel J.C., Le Quéré A., 2014.
 CadA of *Mesorhizobium metallidurans* isolated from a zinc-rich mining soil is a
- 637 P(IB-2)-type ATPase involved in cadmium and zinc resistance. *Res Microbiol.* 165,
- 638 175-89. https://doi.org/10.1016/j.resmic.2014.02.001
- 639 Mendez-Garcia C., Pelaez A. I., Mesa V., Sánchez J., Golyshina O.V., Ferrer M., 2015.
- 640 Microbial diversity and metabolic networks in acid mine drainage habitats. *Front.*
- 641 *Microbiol.* 6, 475. https://doi.org/10.3389/fmicb.2015.00475
- Moussa T.A.A., Al-Zahrani H.S., Almaghrabi O.A., Abdelmoneim T.S., Fuller M.P., 2017.
 Comparative metagenomics approaches to characterize the soil fungal communities of
 western coastal region, Saudi Arabia. *PLOS ONE* 12, e0185096.
- 645 https://doi.org/10.1371/journal.pone.0185096
- Nguyen N.H., Song Z., Bates S.T., Branco S., Tedersoo L., Menke J., Schilling J.S., Kennedy
 P.G., 2016. FUNGuild: an open annotation tool for parsing fungal community datasets
 by ecological guild. *Fungal Ecol.* 20, 241-248.
- 649 https://doi.org/10.1016/j.funeco.2015.06.006
- Ning D., Yuan M., Wu L., Zhang Y., Guo X., Zhou X., Yang Y., Arkin A.P., Firestone M.K.,
 Zhou J., 2020. A quantitative framework reveals ecological drivers of grassland
- microbial community assembly in response to warming. *Nat. Commun.* 11, 4717.

653 https://doi.org/10.1038/s41467-020-18560-z

- Rahman M.S., Hossain M.S., Saha S.K., Rahman S., Sonne C., Kim K., 2021. Homology
 modeling and probable active site cavity prediction of uncharacterized arsenate reductase
 in bacterial spp. *Appl. Biochem. Biotechnol.* 193, 3119-3135.
- 657 https://doi.org/10.1007/s12010-020-03392-w
- Ren S., Li Q., Xie L., Xie J., 2017. Molecular mechanisms underlying the function diversity
 of *ArsR* family metalloregulator. *Crit. Rev. Eukar. Gene.* 27, 19-35.
- 660 https://doi.org/10.1615/critreveukaryotgeneexpr.2016018476
- Samaddar S., Karp D. S., Schmidt R., Devarajan N., McGarvey J.A., Pires A.F.A., Scow K.,
 2021. Role of soil in the regulation of human and plant pathogens: soils' contributions to
 people. *Phil. Trans. R. Soc. B* 376, 20200179. https://doi.org/10.1098/rstb.2020.0179
- 664 Sheridan P.O., Meng Y., Williams T.A., Gubry-Rangin C., 2022. Recovery of
- 665 *Lutacidiplasmatales* archaeal order genomes suggests convergent evolution in

666 Thermoplasmatota. Nat. Commun 13, 4110. https://doi.org/10.1038/s41467-022-31847-7 667 Sloan W.T., Lunn M., Woodcock S., Head I.M., Nee S., Curtis T.P., 2006. Quantifying the roles of immigration and chance in shaping prokaryote community structure. Environ. 668 Microbiol. 8, 732-740. https://doi.org/10.1111/j.1462-2920.2005.00956.x 669 Speer R.M., Zhou X., Volk L.B., Liu K.J., Hudson L.G., 2023. Arsenic and cancer: Evidence 670 and mechanisms. Adv. Pharmacol. 96, 151-202. 671 672 https://doi.org/10.1016/bs.apha.2022.08.001 Sun W., Xiao E., Haggblom M., Krumins V., Dong Y., Sun X., Li F., Wang Q., Li B., Yan B., 673 674 2018. Bacterial survival strategies in an alkaline tailing site and the physiological 675 mechanisms of dominant phylotypes as revealed by metagenomic analyses. Environ. Sci. 676 Technol. 52, 13370-13380. https://doi.org/10.1021/acs.est.8b03853 677 Sunagawa S., Coelho L. P., Chaffron S. et al., 2015. Structure and function of the global ocean microbiome. Science 348, 6237. https://hal.science/hal-01233742 678 Suting E.G. and Olivia Devi N., 2021. Occurrence and diversity of arbuscular mycorrhizal 679 fungi in trap cultures from limestone mining sites and un-mined forest soil of Mawsmai, 680 681 Meghalaya. Trop. Ecol. 62, 525-537. https://doi.org/10.1007/s42965-021-00144-7 Taleski V., Dimkić I., Boev B., Boev I., Živković S., Stanković S., 2020. Bacterial and fungal 682 683 diversity in the lorandite (TlAsS2) mine 'Allchar' in the Republic of North Macedonia. FEMS Microbiol. Ecol. 96, 155. https://doi.org/10.1093/femsec/fiaa155 684 Torres S.B., Petrik A., Szabo K.Z., Jordan G., Yao J., Szabó C., 2018. Spatial relationship 685 686 between the field-measured ambient gamma dose equivalent rate and geological 687 conditions in a granitic area, Velence Hills, Hungary: an application of digital spatial analysis methods. J. Environ. Radioactiv. 192, 267-278. 688 https://doi.org/10.1016/j.jenvrad.2018.07.001 689 Tuhý M., Hrstka T., Ettler V., 2020. Automated mineralogy for quantification and 690 691 partitioning of metal(loid)s in particulates from mining/smelting-polluted soils. Environ. 692 Pollut. 266, 115118. https://doi.org/10.1016/j.envpol.2020.115118 693 Umezawa K., Kojima H., Kato Y., Fukui M., 2020. Disproportionation of inorganic sulfur 694 compounds by a novel autotrophic bacterium belonging to Nitrospirota. Syst. Appl. 695 Microbiol. 43, 126110. https://doi.org/10.1016/j.syapm.2020.126110 696 Vasconcelos A.L.S., Defalco T., Dias A.C.F., Barrientos L., Bernardino A.F., Andreote F.D., Núñez-Montero K., 2021. Complete genome sequence of a Mucilaginibacter sp. strain 697 698 isolated from estuarine soil contaminated with mine tailings from the Samarco Disaster

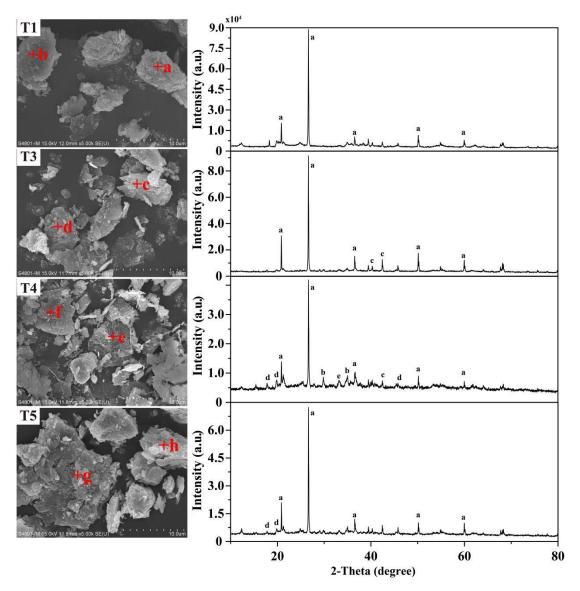
at Fundão Dam. Microbiol. Resour. Announc. 10, e0077921.

- 700 https://doi.org/10.1128/mra.00779-21
- Wang L., Ji B., Hu Y., Liu R., Sun W., 2017. A review on in situ phytoremediation of mine
 tailings. *Chemosphere* 184, 594-600. https://doi.org/10.1016/j.chemosphere.2017.06.025
- Wang Y., Dong R., Zhou Y., Luo X., 2019. Characteristics of groundwater discharge to river
 and related heavy metal transportation in a mountain mining area of Dabaoshan,
- 705 Southern China. *Sci. Total Environ.* 679, 346-358.
- 706 https://doi.org/10.1016/j.scitotenv.2019.04.273
- Xiao E., Krumins V., Dong Y., Xiao T., Ning Z., Xiao Q., Sun W., 2016. Microbial diversity
 and community structure in an antimony-rich tailings dump. *Appl. Microbiol. Biotechnol.*100, 7751-7763. https://doi.org/10.1007/s00253-016-7598-1
- Yi X.Y., Yang Y.P., Yuan H.Y., Chen Z., Suan G., Zhu Y., 2019. Coupling metabolisms of
 arsenic and iron with humic substances through microorganisms in paddy soil. *J. Hazard. Mater.* 373, 591-599. https://doi.org/10.1016/j.jhazmat.2019.03.113
- Yi X., Liang J., Su J., Jia P., Lu J., Zheng J., Wang Z., Feng S., Luo Z., Ai H., Liao B., Shu
 W., Li J., Zhu Y., 2022. Globally distributed mining-impacted environments are
 underexplored hotspots of multidrug resistance genes. *ISME J.* 16, 2099-2113.
 https://doi.org/10.1038/s41396-022-01258-z
- 717 Zhang Y., Wang F., Hudson-Edwards K., Blake R., Zhao F., Yuan Z., Gao W., 2020.
- 718 Characterization of mining-related aromatic contaminants in active and abandoned
- 719 metal(loid) tailings ponds. *Environ. Sci. Technol.* 54, 15097-15107.
- 720 https://doi.org/10.1021/acs.est.0c03368
- Zhu X., Yao J., Wang F., Yuan Z., Liu J., Jordan G., Šolević Knudsen T., Avdalović J., 2018.
 Combined effects of antimony and sodium diethyldithiocarbamate on soil microbial
- activity and speciation change of heavy metals. Implications for contaminated lands
- hazardous material pollution in nonferrous metal mining areas. J. Hazard. Mater. 349,
- 725 160-167. https://doi.org/10.1016/j.jhazmat.2018.01.044
- Zhu J., Yang K., Chen Y., Fan G., Zhang L., 2021. Revealing the substitution preference of
 zinc in ordinary Portland cement clinker phases: a study from experiments and DFT
 calculations. *J. Hazard. Mater*, 409, 124504.
- 729 https://doi.org/10.1016/j.jhazmat.2020.124504

730 Figure legends

SEM images of collected tailings samples, and XRD analysis of collected 731 Fig. 1 tailings samples. a: Quartz (PDF# 46-1045), b: Manganese copper oxide 732 (PDF# 82-0668), c: Iwakiite (PDF# 38-0430), d: Celadonite (PDF# 17-0521), 733 e: Magnesium iron oxide (PDF# 77-2367). 734 735 Fig. 2 General patterns of microbial alpha-diversity and community assembly. (a) Alpha-diversity of bacterial, fungal, and archaeal in the sampling sites. 736 Significant difference (based on the Wilcoxon test; $p \le 0.05$). Relative 737 abundance of (b) bacterial, (c) fungal, and (d)archaeal communities. Bubble 738 sizes represent the relative abundance of the genera. The bubble color is 739 colored according to the classification information. 740 Fig. 3 General patterns of microbial beta-diversity in studied tailings. (a-d) 741 742 Respective beta-diversity of bacterial, fungal, archaeal, and all taxa 743 communities based on non-metric multidimensional scaling (NMDS) analysis. (e) Partial Mantel test for co-relation of three microbial groups and 744 physical-chemical parameters. A color gradient denotes the Pearson's 745 correlation coefficients. 746 Fig. 4 Metacommunity network analysis for the detected bacterial, fungal, and 747 archaeal taxa in tailings. Each node indicates one OTU. The corresponding 748 species of each OTU was listed in Table S6. The colors of the node represent 749 the different major phyla and genera. The size of the species-node denotes 750 the abundance of species. Nodes unnamed represented the 751 no rank/un-classified genera. The red line represents the positive correlation 752 between the two individual nodes, and the green line shows a negative 753 754 (exclusion) correlation.

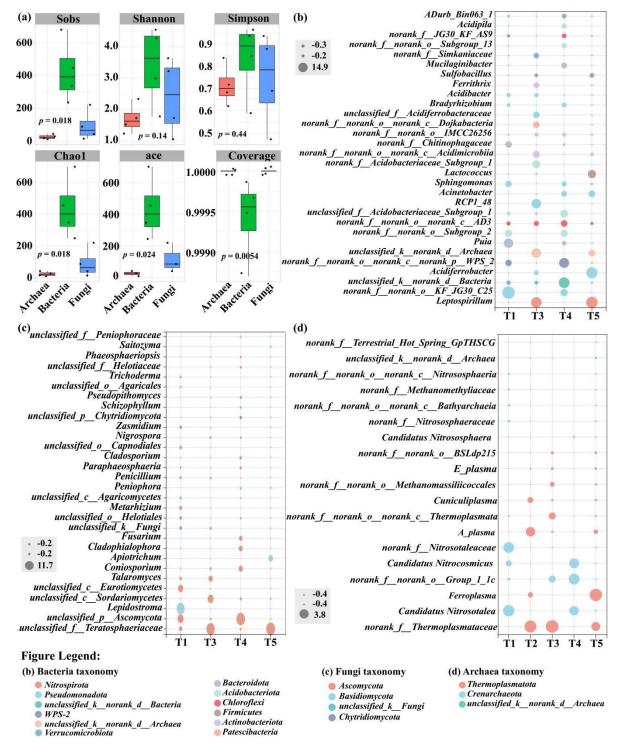
755	Fig. 5	(a) Variation of incidence-based (Raup-Crick) beta-diversity for microbial
756		communities. (b) Comparison of the maximum likelihood fit of the neutral
757		models estimated by the Akaike information criterion for microbial
758		communities in tailings. (c) Comparison of mean habitat niche breadths in all
759		taxa in bacterial, fungal, and archaeal communities.
760	Fig. 6	Independent-samples T-test and correlation of KOs with geochemical
761		parameters. (a) Difference analysis for KOs related to metals of bacterial and
762		archaeal communities based on the independent-sample T -test. Data for the
763		23 shared KOs were used for analysis. $*0.01 , **0.001 ,$
764		*** $p \le 0.001$. (b and c) Redundancy analyses (RDA) of geochemical
765		parameters (arrows) and KEGG pathways (*) of bacterial and archaeal
766		communities, respectively.



767

Fig. 1 SEM images of collected tailings samples, and XRD analysis of collected

- 769tailings samples. a: Quartz (PDF# 46-1045), b: Manganese copper oxide
- 770 (PDF# 82-0668), c: Iwakiite (PDF# 38-0430), d: Celadonite (PDF# 17-0521),
- e: Magnesium iron oxide (PDF# 77-2367).



772Fig. 2General patterns of microbial alpha-diversity and community assembly. (a)773Alpha-diversity of bacterial, fungal, and archaeal in the sampling sites.774Significant difference: $p \le 0.05$ (analysis was based on the Wilcoxon test).775(b-d) Relative abundance of microorganisms, corresponding to bacterial,776fungal, and archaeal communities, respectively. Bubble size represented the777relative abundance of the genus. The bubble color indicates the classification778information.

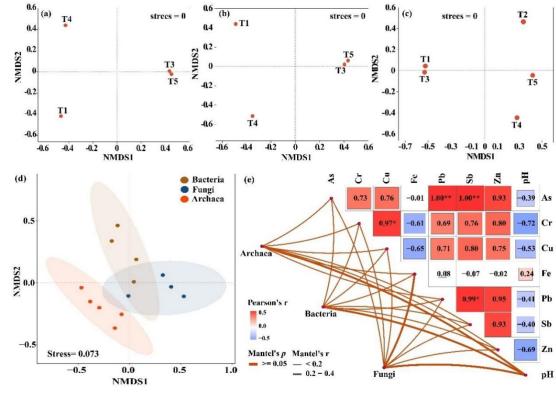


Fig. 3 General patterns of microbial beta-diversity in studied tailings. (a-d)
Beta-diversity of bacterial, fungal, archaeal, and all taxa communities based
on non-metric multidimensional scaling (NMDS) analysis. (e) Partial Mantel
test for correlation of three microbial groups and physical-chemical
parameters. A color gradient denotes the Pearson's correlation coefficients.

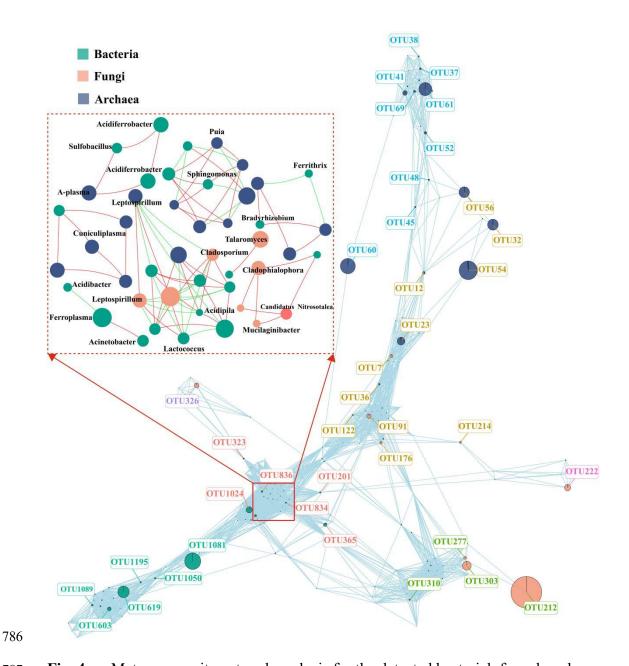


Fig. 4 Metacommunity network analysis for the detected bacterial, fungal, and 787 archaeal taxa in tailings. Each node indicates one OTU. The corresponding 788 species of each OTU was listed in Table S6. The colors of the nodes 789 represent the different major phyla and genera. The size of the species-node 790 denotes the abundance of species. Nodes unnamed represented the 791 no rank/un-classified genera. The red lines represent the positive 792 correlations between the two individual nodes, the green lines show 793 negative (exclusion) correlations. 794

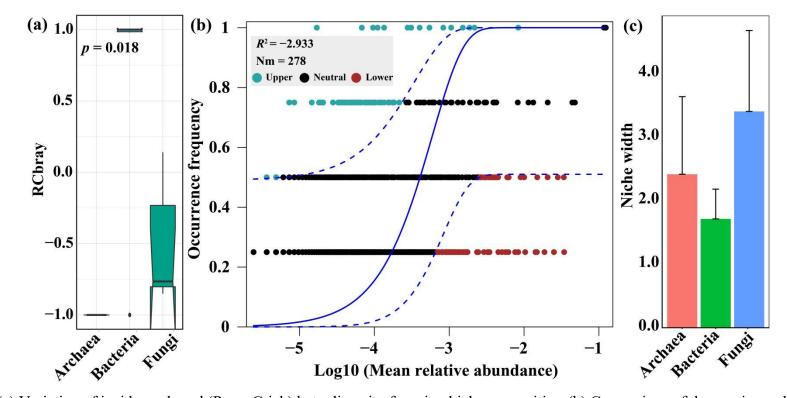
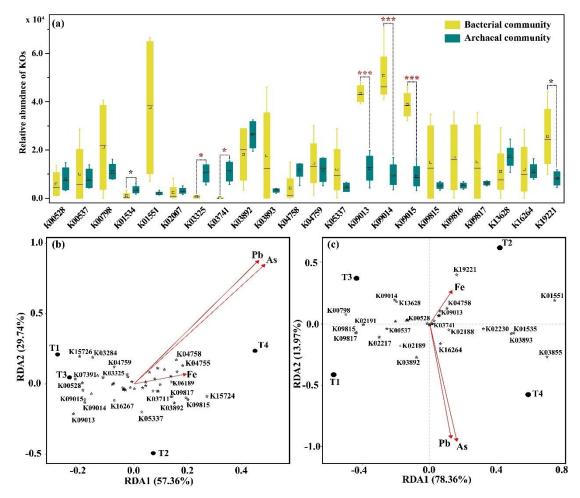


Fig. 5 (a) Variation of incidence-based (Raup-Crick) beta-diversity for microbial communities. (b) Comparison of the maximum likelihood
 fit of the neutral models estimated by the Akaike information criterion for microbial communities in tailings. (c) Comparison of mean
 habitat niche breadths in all taxa in bacterial, fungal, and archaeal communities.



801Fig. 6Independent-sample *T*-tests and correlations of KOs with geochemical802parameters. (a) Difference analysis for KOs related to metals of bacterial and803archaeal communities based on the independent-sample *T*-test. Data for the 23804shared KOs were used for analysis. *0.01 < $p \le 0.05$, **0.001 < $p \le 0.01$, ***805 $p \le 0.001$. (b and c) Redundancy analysis (RDA) of geochemical parameters806(arrows) and KEGG pathways (*) of bacterial and archaeal communities,807respectively.