

# Impact of forest fire on the mercury stable isotope composition in litter and soil in the Amazon

Larissa Richter, David Amouroux, Emmanuel Tessier, Anne Hélène Fostier

#### ▶ To cite this version:

Larissa Richter, David Amouroux, Emmanuel Tessier, Anne Hélène Fostier. Impact of forest fire on the mercury stable isotope composition in litter and soil in the Amazon. Chemosphere, 2023, 339, pp. 139779. 10.1016/j.chemosphere. 2023.139779. hal-04189575

### HAL Id: hal-04189575 https://univ-pau.hal.science/hal-04189575

Submitted on 28 Nov 2023

**HAL** is a multi-disciplinary open access archive for the deposit and dissemination of scientific research documents, whether they are published or not. The documents may come from teaching and research institutions in France or abroad, or from public or private research centers.

L'archive ouverte pluridisciplinaire **HAL**, est destinée au dépôt et à la diffusion de documents scientifiques de niveau recherche, publiés ou non, émanant des établissements d'enseignement et de recherche français ou étrangers, des laboratoires publics ou privés.

# Chemosphere

# Impact of forest fire on the mercury stable isotope composition in litter and soil in the Amazon --Manuscript Draft--

Manuscript Number:							
Article Type:	VSI:Latin-Analytical  Environmental Chemistry						
Section/Category:	Environmental Chemistry						
Keywords:	Isotopic composition; Soil; Litter; Ashes; Combustion; Atmospheric emissions						
Corresponding Author:	Anne Helene Helene Fostier, PhD State University of Campinas Campinas, BRAZIL						
First Author:	Larissa Richter, PhD						
Order of Authors:	Larissa Richter, PhD						
	David Amouroux, PhD						
	Emmanuel Tessier, PhD						
	Anne Helene Fostier, PhD						
Abstract:	Mercury (Hg) emissions from forest fires, especially tropical forests, contribute significantly to the atmospheric mercury budget. Recent studies have shown that the combustion process results in Hg isotope fractionation that allows tracking coal combustion Hg emissions. However, the potential of Hg stable isotopes to trace forest fire Hg emissions has never been investigated. Here we measured the Hg isotopic composition of litter, soil, and ash samples collected in prescribed forest fire experiments carried out in two localities of the Brazilian Amazonian Forest, Alta Floresta (AF) and Candeias do Jamari (CJ). For AF, where a small-scale experiment was performed, no difference was found in the mercury isotopic composition of the samples collected before and after burning. In contrast, the larger-scale experiment carried out in CJ resulted in significant mass dependent fractionation (MDF $\delta$ 202Hg) in soils and ash. As for coal combustion, mass independent fractionation was not observed. This work highlights the potential of forest fires to cause Hg isotopic fractionation, depending on the fire severity. The results also allowed to establish an isotopic fingerprint for tropical forest fire Hg emissions that corresponds to a mixture of litter and soil Hg isotopic composition.						
Suggested Reviewers:	Xuewu Fu Institute of Geochemistry Chinese Academy of Sciences fuxuewu@mail.gyig.ac.cn Dr. Xuewu Fu has high expertise on biogeochemical cycle study, working on atmospheric Hg emission and deposition processes, also using Hg isotopic composition in his studies						
	Bridget Begquist University of Toronto bergquist@es.utoronto.ca Dr Begquist's research field concerns research on metal biogeochemistry (both laboratory and field) with studies of natural metal isotopic variations has the potential to yield insights into the modern global cycles of metals						
	Jason Demers University of Michigan jdemers@umich.edu Dr Demers's research fields are Organometallic Chemistry, Environmental Chemistry and Geochemistry. Among others, he has skills and expertise on Mercury isotopes, Ecosystems, Environment, Forests, Streams, Atmospheric deposition, Biogeochemistry, Water Quality, Environmental Chemistry, Geochemistry						
	Martin Jiskra University of Basel						

	martin.jiskra@unibas.ch Dr Jiskra's field research concerns Mercury biogeochemical cycle, with many studies related to Hg emission/deposition in forest ecosystems and also using mercury isotopes in is investigations.
	Jean Remy Davee Guimaraes Federal University of Rio de Janeiro Carlos Chagas Filho Biophysics Institute jeanrdg@biof.ufrj.br Dr Guimaraes has been studied the mercury biogeochemichal cycle in the Amazon for more than 30 years. He also has been using mercury isotopic composition in some of his studies.
	Ari Feinberg Massachusetts Institute of Technology arifein@mit.edu Dr Feinberg research focuses on atmospheric mercury (Hg) modelling. He recently published a paper highlighting the importance of vegetation uptake and deforestation in chemistry-transport model.
Opposed Reviewers:	

Dear Editor of Chemosphere,

I am herewith enclosing the manuscript "Impact of forest fire in the Amazon on the mercury stable isotopes composition in litter and soil" to be considered for publication into the Chemosphere Special Issue on "Environmental / Analytical Chemistry and/or Toxicology and Risk Assessments in Latin-American Countries".

Uptake of atmospheric Hg by forests, especially tropical forests, has been recognized to be the largest global mechanism for removal of atmospheric Hg. Conversely, forest fires increase direct emissions of mercury to air and remobilization of mercury stored in the terrestrial environment. Although Hg stable isotopes composition appears as a very performant tool to improve knowledge on different processes that make up the complex Hg biogeochemical cycle, its potential to trace forest fires Hg emissions has still not been investigated.

To fill this gap we measured the Hg isotopic composition of litter, soils and ashes samples collected in prescribed forest fire experiments carried out in two localities of the Brazilian Amazonian Forest. The work highlights the potential of forest fires to cause Hg isotopic fractionation depending on the fire severity. It also allowed to establish an isotopic fingerprint for tropical forest fires Hg emissions that corresponds to a mixture of litter and soils Hg isotopic composition.

As the Amazon rainforest accounts for more than half of the remaining tropical forests on the planet, we are convinced that this work makes an important contribution to a better understanding of the important processes involved in the Hg cycle in these ecosystems.

The authors certify that this is an original work that has not been previously published in a refereed journal, and it is not being submitted fully or partially for publication elsewhere. All the authors have read the manuscripts and agree with its publication.

Sincerely yours,

Anne Hélène Fostier Environmental Chemistry Group Institute of Chemistry University of Campinas, Campinas, São Paulo, Brazil

- -Hg isotopic composition of Amazon Forest soil, litter and ashes is measured
- -Hg isotopic composition is determined before and after forest fire experiments
- -Hg isotopes exhibit mass-dependent fractionation due to higher fire severity
- -Hg isotopes show that forest fires emit soil and litter Hg to air and ashes
- -Hg isotopic composition of tropical forest fire emissions is assessed

**Larissa Richter**: Conceptualization, Methodology, Investigation, Formal analysis, Writing – original draft.

**David Amouroux**: Conceptualization, Project administration, Writing-original draft, Writing-review and editing, Supervision.

Emmanuel Tessier: Investigation.

**Anne Hélène Fostier**: Conceptualization, Project administration, Writing-original draft, Writing-review and editing, Supervision.

Declaration of Interest Statement

#### **Declaration of interests**


⊠The authors declare that they have no known competing financial interests or personal relationships
that could have appeared to influence the work reported in this paper.
☐The authors declare the following financial interests/personal relationships which may be considered
as potential competing interests:

18

# Impact of forest fire on the mercury stable isotope composition in litter and soil in the Amazon

1	Larissa Richter <sup>1</sup> , David Amouroux <sup>2</sup> , Emmanuel Tessier <sup>2</sup> , Anne Helene Fostier <sup>1</sup>
2	<sup>1</sup> Institute of Chemistry, University of Campinas (UNICAMP), 13083-970, Campinas, São Paulo,
3	Brazil
4	<sup>2</sup> Université de Pau et des Pays de l'Adour, E2S UPPA, CNRS, IPREM, Institut des Sciences
5	Analytiques et de Physico-chimie pour l'Environnement et les Matériaux, Pau, France;
6	
7	* Correspondence:
8	david.amouroux@univ-pau.fr; annehfostier@gmail.com
9	Highlights:
10	-Hg isotopic composition of Amazon forest soil, litter and ashes is measured
11	-Hg isotopic composition is determined before and after forest fire experiments
12	-Hg isotopes exhibit mass-dependent fractionation due to higher fire severity
13	-Hg isotopes show that forest fires emit soil and litter Hg to air and ashes
14	-Hg isotopic composition of tropical forest fire emissions is assessed
15	
16	
17	

## **Graphical Abstract**



#### Abstract

Mercury (Hg) emissions from forest fires, especially tropical forests, contribute significantly to the atmospheric mercury budget. Recent studies have shown that the combustion process results in Hg isotope fractionation that allows tracking coal combustion Hg emissions. However, the potential of Hg stable isotopes to trace forest fire Hg emissions has never been investigated. Here we measured the Hg isotopic composition of litter, soil, and ash samples collected in prescribed forest fire experiments carried out in two localities of the Brazilian Amazonian Forest, Alta Floresta (AF) and Candeias do Jamari (CJ). For AF, where a small-scale experiment was performed, no difference was found in the mercury isotopic composition of the samples collected before and after burning. In contrast, the larger-scale experiment carried out in CJ resulted in significant mass dependent fractionation (MDF  $\delta^{202}$ Hg) in soils and ash. As for coal combustion, mass independent fractionation was not observed. This work highlights the potential of forest fires to cause Hg isotopic fractionation, depending on the fire severity. The results also allowed to establish an isotopic fingerprint for tropical forest fire Hg emissions that corresponds to a mixture of litter and soil Hg isotopic composition.

**Keywords:** Mercury; Isotopic composition; Soil; Litter; Ashes; Combustion; Atmospheric emissions.

#### Introduction

40

41

42

43

44

45

46

47

48

49

50

51

52

53

54

55

56

57

58

59

60

61

62

63

64

Mercury (Hg) is a highly toxic and ubiquist element in the environment (Outridge et al., 2018). In the atmosphere, 90% to 99% is present as gaseous elemental mercury (GEM), with the remaining portion composed of operationally-defined gaseous oxidized mercury (GOM) and particulate-bound mercury (PBM) (Gustin et al., 2013). Foliage uptake has been shown to be an efficient process to remove atmospheric GEM (Jiskra et al., 2018), but GOM and PBM can also be sorbed by or on leaves. Mercury is then transferred to soil by litterfall and throughfall, where it accumulates. Forests have, therefore, been recognized to play a key and global role in the biogeochemical cycle of this element (Wang et al., 2016; Obrist et al., 2018; Zhou et al., 2021). Due to their specificities such as high biomass productivity, leaf area index and leaf lifespan (Witt et al., 2009), tropical and subtropical forests are especially efficient in removing atmospheric Hg (Wang et al., 2016) and further storing it in soil (Wang et al., 2019). On the other hand, these forests have also been submitted to intense rates of deforestation often associated with forest burning (Carmenta et al., 2011). A number of studies have provided evidence that part of the Hg stored in vegetation and soil is reemitted to the atmosphere during a forest fire (Friedli et al., 2009; Chen et al., 2013; De Simone et al., 2015; Shi et al., 2019; Gworek et al., 2020), and it has been estimated that 43.3% of the total Hg budget emitted by forest burning can be attributed to tropical forests (Kumar et al., 2018). The Amazon rainforest accounts for over half of the planet's remaining tropical forest, and it was estimated that it contributes to approximately 20% to 30% of the total Hg land sink (Fostier et al., 2015; Feinberg et al., 2022). But, this biome also figures as an important Hg emitter due to enormous annual deforestation (INPE, 2022). However, the Amazon remains a region with few studies focused on this topic and with great uncertainties related to the emissions, thus increasing the difficulty in establishing accurate mass balance and mathematical models to understand Hg fate during the burning process in this region.

In recent years, studying Hg stable isotope composition appears as a very performant tool to improve knowledge on different processes that make up the complex Hg biogeochemical cycle (Blum et al., 2014; Bishop et al., 2020; Kwon et al., 2020). The basis of the technique is that Hg isotopes undergo both mass dependent fractionation (MDF, reported as  $\delta^{202}$ Hg (‰)) and mass independent fractionation (odd-MIF, reported as  $\Delta^{199}$ Hg (‰) and even-MIF, reported as  $\Delta^{200}$ Hg (‰)) processes, which enables investigation of possible Hg sources, its transformations and even fate in the environment.

Many studies have been performed aiming to investigate mercury isotopic composition in different types of forests (Demers et al., 2013; Zhang et al., 2013; Jiskra et al., 2015; Enrico et al., 2016; Zheng et al., 2016; Wang et al., 2017; Liu et al., 2019), but only a few have focused on the Amazon rainforest region (Fig. 1) (Araujo et al., 2018; Guedron et al., 2018; Miserendino et al., 2018; Schudel et al., 2018). Furthermore, the potential of Hg stable isotopes to trace forest fire Hg emissions has never been investigated.

In coal combustion processes, Sun et al. (2014) were the first to observe that GEM emitted from coal-fire plants were enriched in heavier Hg isotopes, suggesting that isotopic fractionation may occur during coal burning and fly ash removal processes. However, Li et al. (2021) observed that total mercury emissions in flue gas from residential feed coal had similar isotopic composition than coal itself, indicating that scale, temperature or other factors may influence isotopic fractionation during burning, although many uncertainties still remain about this issue. As forest burning involves a nonquantitative combustion process, it is expected to cause mercury isotopic fractionation.

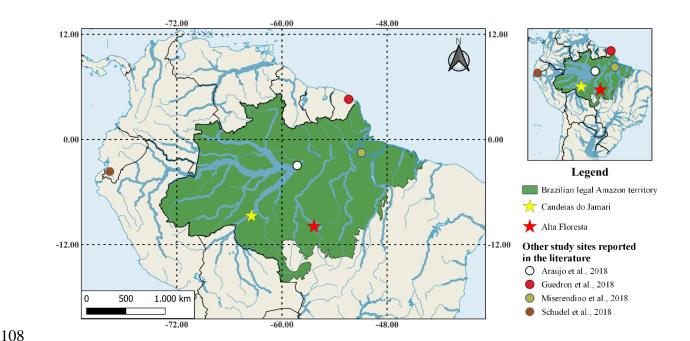
The aim of this work was therefore to assess forest burning potential to cause mercury isotopic fractionation (MDF and MIF) in different soil compartments (litter, soils and remaining ashes). The study was performed in the Amazon rainforest in small- and larger-scale prescribed burning experiments to assess some factors that can influence such isotopic fractionation.

#### 2. Materials and methods

2.1 Fire experiments and sampling

Fire experiments were carried out in two places (Fig. 1): Alta Floresta (AF) (9°56'40S, 56°19'48"W) and Candeias do Jamari (CJ) (8°45'1"S, 63°27'20"W). Both localities are in the so-called *arc of deforestation*, a vast region with high rates of fire-based deforestation resulting from efforts to transform forests in crop land (Carvalho et al., 2001). The vegetation type from the experimental areas is old-growth *terra firme* forest (Chave et al., 2010) and the soils are leached ferralitic soils, oxisols (Lacerda et al., 2004; Almeida et al., 2005). The climate of the region is humid tropical, type Aw in the Koppen classification (Ferraz et al., 2005). The annual rainfall rate is around 2200 mm year-1, with the rainy season lasting from November to April (Brown et al., 1995; Aparecido et al., 2020).

At AF, six burning sub-area 2 × 2 m<sup>2</sup> plots of land were delimited inside the forest and a variable amount of fuel (litter and branches) was placed within each experimental sub-area. Fuel material was weighed before burning, and the remaining ash was weighed after burning to calculate biomass consumption completeness (BCC (% m m<sup>-1</sup>) according to equation S1 (Text S1) in Supplementary Information (SI); detailed data on fuel loading and ash mass are also available in SI, Table S1. In these experiments litter, soils and ashes were collected in each sub-area. Soil sampling was carried out to depths of 0-1 cm and 1-2 cm before and after burning.



**Figure 1 -** Map of the Brazilian legal Amazon territory, location of the study areas (Candeias do Jamari and Alta Floresta) and other works reported in the literature including Hg isotopes data for the Amazonian region (Araujo et al., 2018; Guedron et al., 2018; Miserendino et al., 2018; Schudel et al., 2018)

At CJ, a prescribed fire experiment was conducted in a 150 × 150 m<sup>2</sup> plot (Fire experiment authorization 204/2014 Secretaria de Estado do Desenvolvimento Ambiental do Rondônia). Details on this experiment are given in the SI (Text S2). Briefly: the forest was cleared at the beginning of the dry season (June-August) and burned in August. BCC was estimated according to equation S1 (SI, Text S1) through the results obtained for nine different 2 × 2 m<sup>2</sup> sub-area plots in which litter, soil (0-1, 1-2, 2-5 cm) and ash were sampled. It is important to notice, that at both sites, after burning the 0-1-cm layer visually corresponded to the burned O-horizon, and ash mainly to the burned biomass. Details on fuel loading, ash mass and BCC on each sub-area are presented in SI, Table S2.

In both experiments, soil and ash sampling were performed according to the method described by Melendez-Perez et al. (2014). The samples were dried at room temperature on laminar flow wood, milled in mortar with liquid  $N_2$  and stocked at room temperature in HDPE flasks.

#### 2.2 Total Hg determination

Total mercury (Hg<sub>Tot</sub>) determination was carried out by thermo-desorption atomic absorption spectrometry (DMA-80 Tri Cell, Milestone, Italy) according to Melendez-Perez and Fostier (2013). Accuracy was assessed in terms of recovery (%) by analyzing Standard Reference Materials and was  $113 \pm 8\%$  for NIST 2689 (Trace elements in coal),  $113 \pm 5\%$  for NIST 1632d (coal fly ash),  $93 \pm 2\%$  for IAEA 336 (lichen) and  $99 \pm 5\%$  for IAEA 433 (marine sediment). Precision expressed as the relative standard deviation of three analytical repetitions was <10%. Detection limit (DL) and quantification limit (QL) were  $1.7 \pm 0.1$  and  $5.6 \pm 0.5$  ng g<sup>-1</sup>, respectively, for litter analyses,  $1.3 \pm 0.1$  ng g<sup>-1</sup> and  $4.5 \pm 0.4$  ng g<sup>-1</sup> for ash, and  $0.75 \pm 0.06$  and  $2.5 \pm 0.2$  ng g<sup>-1</sup> for soil.

#### 2.3 Isotopic composition analysis

For isotopic composition analysis, two sample preparation methods were used. In the first one, approximately 1000 mg of ash, litter or soil sample were digested with 5 mL HNO<sub>3</sub> and 0.5 mL H<sub>2</sub>O<sub>2</sub> in a high-pressure Asher (HPA-S, Anton Paar) according to Barre et al. (2018, 2020). For the second one, between 500-800 mg of sample were decomposed in 50 mL PP vial with 5 mL of HNO/HCl/H<sub>2</sub>O<sub>2</sub> (3:1:1, v:v:v) at 85 °C for 48 h, (Guedron et al., 2018). For soils, the first method was only used for more complex samples and those with lower Hg concentration.

Mercury isotope analyses were performed with a cold vapor generation system (CVG) with SnCl<sub>2</sub> reduction coupled to a multicollector (MC) – mass spectrometer with inductively coupled plasma (ICP-MS) (Nu Plasma, Nu Instrument) as described by Barre et al. (2020). MDF and MIF are expressed according to the equations recommended by Bergquist and Blum (2007) as follows in Eq. 1 and 2, respectively.

146 
$$\delta^{XXX}Hg$$
 (‰) =  $\left[ \left( \frac{XXXHg}{198Hg} \right)_{sample} / \left( \frac{XXXHg}{198Hg} \right)_{CRM\ NIST\ 3133} - 1 \right] * 1000$  (1)

147 
$$\Delta^{XXX}Hg = \delta^{XXX}Hg - (\beta_{XXX}.\delta^{202}Hg)$$
 (2)

Where xxx corresponds to the studied isotope in the sample and in the CRM NIST 3133 solution, monitored following a standard bracketing method as a Hg isotopic composition reference in the same concentration as the sample (1.0, 0.5 and 0.25  $\mu g$  L<sup>-1</sup>); and  $\beta_{XXX}$  is the kinetic mass-dependence scale factor, characteristic of each isotope mass (for <sup>199</sup>Hg is 0.2520, <sup>200</sup>Hg 0.5024, <sup>201</sup>Hg 0.7520 and for <sup>204</sup>Hg 1.493). The instrumental mass-bias was corrected by using the internal standard of Tl (NIST 997, <sup>205</sup>Tl/<sup>203</sup>Tl = 2.38714). NIST 8610 (former UM-Almadén) standard solution was monitored during each analytical session as a quality control of the isotopic composition analyses. Multiple measurements of the certified reference materials (CRM) BCR-482 (lichen), IAEA 336 (lichen) and IAEA 405 (marine sediment) were also performed. The consistency between the average isotopic composition of each material obtained in the present study and those previously published in the literature (Table S3) attests to the good accuracy of the method. The precision method, expressed as 2 standard deviations of the N measurements, is also given in Table S3.

For litter, ash, and soil samples, recovery (R%) was estimated as the total Hg concentration measured by CVG/MC-ICP-MS\*100/total Hg concentration measured by TD-AAS. The precision measurement (expressed as 2SD for CVG/MC-ICP-MS analyses) was calculated from three analytical replicates. When considering all the analyzed samples, average recovery was  $96 \pm 11\%$ ,  $99 \pm 7\%$  and  $90 \pm 8\%$  for litter, ash, and soils respectively, and for  $\delta^{202}$ Hg,  $\delta^{200}$ Hg,  $\Delta^{200}$ Hg and  $\Delta^{201}$ Hg, 2SD was <0.15%.

Uncertainties of the isotopic composition measurements were defined as follows: when the measurement precision of CRM NIST 8610 for a particular isotope was greater than the obtained value for a particular type of sample, the values of 2SD of NIST 8610 were considered, as observed for litter and soil samples; when a particular type of sample presented greater values of 2SD than NIST 8610, the samples 2SD were considered, as observed for ash samples.

#### 172 2.4 Complementary analyses

The organic matter content was obtained by gravimetric method after calcination for 2 h at 360 °C (North Central Regional Research, 2012). Elemental composition (C, H, N) was determined with an elemental analyzer (PerkinElmer, 2400 System, Waltham, MA, US).

#### 2.5 Statistical data treatment

Different data treatments were performed using Origin  $8.1^{\$}$ , Microsoft Excel ${\$}$  and Xlstat ${\$}$  software. All the results were assessed for normal distribution using the Shapiro-Wilk test ( $\alpha$ =5%). When the results were not normally distributed, nonparametric statistical tools (Kruskal Wallis test combined with Conover-Iman with Bonferroni correction) were used to compare the data to each other.

#### 3. Results

#### 3.2 Total Hg concentration in litter, ash, and soil

Concentration of  $Hg_{Tot}$  in all analyzed samples are given in Table 1 (detailed data in Table S4 and S5). For litter,  $Hg_{Tot}$  at AF ( $54\pm9$  ng  $g^{-1}$ ) was significantly higher (p=0.002) than at CJ ( $33\pm8$  ng  $g^{-1}$ ). In wood,  $Hg_{Tot}$  were  $8.8\pm1.1$  ng  $g^{-1}$  and < LQ (1.3 ng  $g^{-1}$ ) for the samples from AF and CJ, respectively. In ash,  $Hg_{Tot}$  was in the same range (12 to 31 ng  $g^{-1}$ ) in AF and CJ samples. In both sites the concentrations in ash were lower than in litter (p=0.01 for AF and p=0.03 for CJ). In AF soil,  $Hg_{Tot}$  significantly decreased after burning for both depths (0-1 cm: p=0.02 and 1-2 cm: p=0.03), while at CJ significant decreases were only observed for the surface layer (0-1 cm: p=0.02).

**Table 1.** Total mercury concentration (ng g<sup>-1</sup>) in litterfall, ash and soil samples collected before (BB) and after (AB) burning at Alta Floresta (AF) and Candeia do Jamari (CJ) experimental sites.

		Litter	Ash	Soil					
				0-1 cm		1-2 cm		2-5 cm	
				BB	AF	BB	AF	BB	AF
	N <sup>(a)</sup>	5	5	6	6	6	6	-	-
	Range	40 – 65	13 - 31	68 - 93	57 - 77	67 - 82	60 - 79	-	-
AF	Mean ± SD <sup>(b)</sup>	54 ± 9	23 ± 6	79 ± 9	66 ± 7	75 ± 6	69 ± 8	-	-
	Median	55	23	81	67	76	68	-	-
	$N^{(a)}$	9	9	9	9	9	9	9	9
CJ	Range	25 – 50	12 - 31	135 - 172	113 - 167	136 - 172	126 - 169	138 - 167	131 - 168
	Mean ± SD <sup>(b)</sup>	33 ± 8	23 ± 8	148 ± 13	134 ± 21	148 ± 12	146 ± 16	150 ± 12	151 ± 13
	Median	33	24	144	125	146	141	149	151

<sup>(</sup>a) N: number of samples; (b) SD: standard deviation

3.2 Hg isotopic composition in soil, litter and ash

Averages of the isotopic composition and main results per type of sample and locality are given in Table 2. Complete data of Hg isotopic composition from samples are given in Supplementary Information (Table S6 and S7), while probabilities for each comparison between different datasets are given in Table S8.

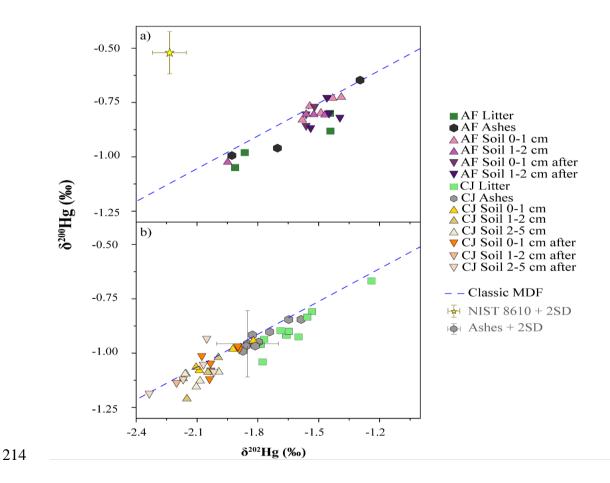
Table 2. Main results of the Hg isotopic composition per type of sample and locality

		(-)		$\delta^{202}$ Hg	$\delta^{200}$ Hg	$\Delta^{200}$ Hg	$\Delta^{199}{ m Hg}$
Locality	Type of sample	N <sup>(a)</sup>		(‰)	(‰)	(‰)	(‰)
	T 144	4	Mean	-1.66	-0.93	-0.09	-0.54
	Litter	4	SD	0.26	0.11	0.05	0.07
	Ash	3	Mean	-1.64	-0.87	-0.04	-0.56
Alta			SD	0.32	0.19	0.06	0.02
Floresta	Soils before burning	8	Mean	-1.56	-0.82	-0.03	-0.52
		o	SD	0.17	0.09	0.02	0.07
	Soils after	7	Mean	-1.50	-0.81	-0.06	-0.53
	burning		SD	0.06	0.05	0.05	0.04
	Litter	10	Mean	-1.62	-0.89	-0.07	-0.36
			SD	0.17	0.11	0.04	0.06
G 1.	Ash	9	Mean	-1.78	-0.93	-0.03	-0.58
Candeias do Jamari			SD	0.10	0.05	0.02	0.06
	Soils before	12	Mean	-2.05	-1.07	-0.04	-0.59
	burning	12	SD	0.10	0.07	0.04	0.03
	Soils after	13	Mean	-2.08	-1.07	-0.03	-0.63
	burning		SD	0.12	0.08	0.05	0.03

<sup>(</sup>a): N, number of analyzed samples

#### Mass dependent fractionation

Regarding  $\delta^{202}$ Hg in AF (Fig. 2a, Table 2), no significant difference (p>0.05, Table S8) was observed between litter, soil and ash, before and after burning. In contrast, in CJ (Fig. 2b) significant differences (p<0.05) were observed between 1) litter and soil before burning, 2) litter and soil after burning, 3) ash and soil before burning, and 4) ash and soil after burning. Comparing the results from AF and CJ, no significant difference was observed between  $\delta^{202}$ Hg of litter and ash from both sites (p=0.94 for litter and p=0.47 for ash). For soils, however, significant differences were obtained between AF and CJ (p<0.05 before/after burning).



**Figure 2.** Graph of  $\delta^{200}$ Hg versus  $\delta^{202}$ Hg for litter, ash and soil samples from a) Alta Floresta (AF) and b) Candeias do Jamari (CJ). Soil samples are divided into different depths (0-1, 1-2 or 2-5 cm) and before or after (aft.) fires. \* For the CRM NIST 8610, IC is represented in another range of the graph, and results are inserted at the top of the graph just to represent the magnitude of the uncertainty of the validated methods.

#### Odd and even mass independent fractionation

221

222

223

224

225

226

227

228

229

230

231

232

233

234

235

236

237

238

239

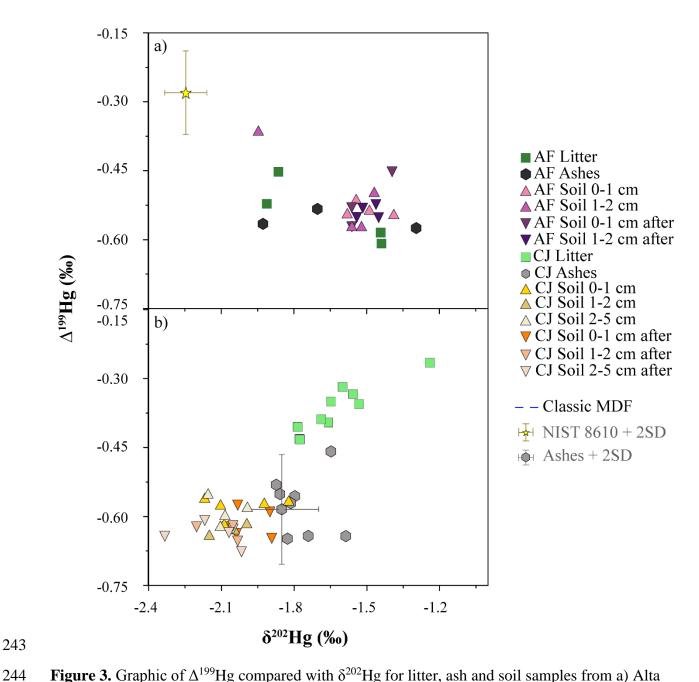
240

241

242

Variations of Hg  $\delta^{200}$ Hg and  $\delta^{199}$ Hg as a function of  $\delta^{202}$ Hg, respectively presented on Fig. 2 and Fig. S1, allow to assess if both odd and even Hg isotopes follow a strictly MDF process or exhibit significant deviation inherent to Hg isotopes MIF. The  $\delta^{200}$ Hg/ $\delta^{202}$ Hg ratio of all AF (Fig. 2a) and CJ (Fig. 2b) samples clearly follows a linear distribution with the same slope as expected for Hg isotopes MDF (Blum et al., 2014), suggesting no even Hg isotopes MIF. This observation is clearly validated in Fig. S2 ( $\Delta^{200}$ Hg compared to  $\delta^{202}$ Hg) and Fig. S3 ( $\Delta^{200}$ Hg compared to  $\Delta^{204}$ Hg), that explicitely illustrate that  $\Delta^{200}$ Hg and  $\Delta^{204}$ Hg extent and variations are not significant between the localities and samples (i.e. considering analytical precision). The variation of  $\delta^{199}$ Hg as a function of  $\delta^{202}$ Hg (Fig. S1) roughly follow the classical MDF line. However, for CJ (Fig. S1b), litter presented significant deviations from the MDF line, suggesting that MIF-odd is statistically significant. Odd MIF extents for Hg isotopes are indeed different from zero and exhibit negative average values as shown in Table 2. Variation of odd-MIF for Hg isotopes is highlighted by Fig. S2 showing  $\Delta^{199}$ Hg compared with  $\Delta^{201}$ Hg plot, in which a clear difference appears between CJ litter and other samples from both localities (p<0.05, Table S8). Figure 3 represents odd-MIF compared with MDF of Hg isotopes ( $\Delta^{199}$ Hg ×  $\delta^{202}$ Hg). It shows

Figure 3 represents odd-MIF compared with MDF of Hg isotopes ( $\Delta^{199}$ Hg ×  $\delta^{202}$ Hg). It shows that for AF (Fig. 3a) the obtained isotopic composition of the different types of samples mainly overlap and no discrimination of specific sample types can be verified. However, for CJ (Fig. 3b), litter samples are separated from the others due to their enrichment in  $\Delta^{199}$ Hg when compared with other samples (ash and soil) from the same location ( $\epsilon(\Delta^{199}$ Hg)) ~0.15‰, p<0.05). Ashes compared to soils are in the same odd-MIF range ( $\Delta^{199}$ Hg), while they present an enrichment ( $\epsilon$ ) in  $\delta^{202}$ Hg of about +0.2‰.



**Figure 3.** Graphic of  $\Delta^{199}$ Hg compared with  $\delta^{202}$ Hg for litter, ash and soil samples from a) Alta Floresta (AF) b) Candeias do Jamari (CJ). Soil samples are divided into different depths (0-1, 1-2 or 2-5 cm) and before or after (aft.) fires.\* For the CRM NIST 8610, IC is represented in another range of the graph, and results are inserted at the top of the graph just to represent the magnitude of the uncertainty of the validated methods.

#### 4. Discussion

# 4.1 Mercury distribution and its isotopic composition as a function of sample type and burning

#### experiment

*Litter:* Total Hg concentration in litter from AF and CJ significantly differed (Table 1), which could be related to the different operational approach used in each experiment. The clearing of the forest at the beginning of the dry season in CJ left the litter exposed to solar radiation (i.e. UV-visible light and heat) and rain washout for several months. These conditions could have respectively promoted direct atmospheric evasion and leaching of Hg from exposed litter, and therefore, reduced the total Hg content in litter at this site. In contrast, the AF experiment was carried out under forest cover, below the canopy, preventing litter from being frequently exposed to intense solar radiation or rain washout, and consequently reduced potential Hg loss from the litter. This hypothesis is confirmed by the Hg<sub>Tot</sub> ( $57 \pm 3$  ng g<sup>-1</sup>) of an additional litter sample collected inside the forest at CJ, which is much closer to the concentration obtained in AF and to the average concentration reported for litter in the Amazon forest (Fostier et al., 2015).

Despite these conclusions, the differences between the isotopic composition in litter from AF and CJ cannot only be explained by potential photochemical induced reduction and volatilization of Hg. Although such a process could generate significant MDF and odd-MIF of the Hg isotopes, the litter sample collected under the forest canopy of CJ exhibits very similar isotopic composition to the litter samples from the burning experiment area (Table 2). This suggests that the differences in litter Hg concentration and isotopic composition between CJ and AF are mainly caused by non-photochemical solar heating and/or rain washout processes for which only MDF and negligible MIF of the Hg isotopes are expected (Blum et al., 2014). However we do not have data regarding isotopic fractions for such

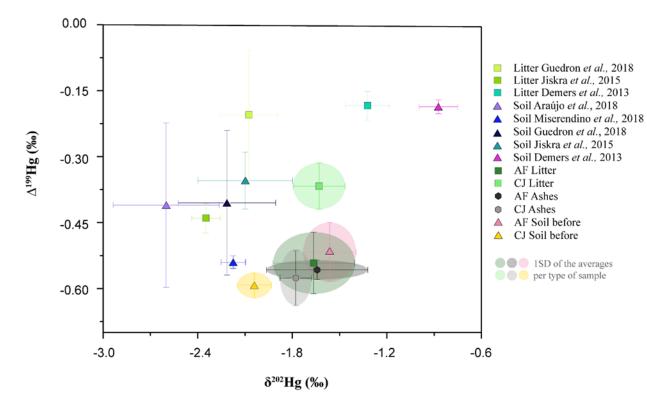
specific pathways, and differences measured for both concentration and isotopic composition could also be attributed to specific regional and ecological differences between both locations such as atmospheric total gaseous Hg, predominant plant species, tree and leaf age, among other factors (Yuan et al., 2019).

The greater differences between the isotopic composition for litter from different localities appear for MDF (Fig. 4). In temperate forest system, Demers et al. (2013) obtained a MDF extent for litter of  $\delta^{202}$ Hg = -1.32 ± 0.14‰, which is markedly higher than the present study. Meanwhile, more negative MDF values were reported in another tropical rainforest (Guedron et al. (2018):  $\delta^{202}$ Hg = -2.01 ± 0.18‰) and a boreal forest (Jiskra et al. (2015):  $\delta^{202}$ Hg = -2.35 ± 0.09‰). These large differences can be related to many factors such as atmospheric Hg<sub>Tot</sub>, tree species and tree and leaf age that result in different uptake of atmospheric Hg (Zhou et al., 2021). The large  $\delta^{202}$ Hg extent (~1.0‰) suggests that the type of forest doesnot have a clear influence on Hg MDF isotopic composition in litter.

For odd-MIF in litter from tropical forest, Guedron et al. (2018) obtained  $\Delta^{199}$ Hg=-0.20±0.15‰, values that are less negative than those obtained in the present study. This can be explained because those samples were collected close to a former gold mining site. Indeed, metallic Hg commonly used in small-scale gold mining has an odd-MIF close to zero. In Demers et al. (2013), odd MIF average was higher ( $\Delta^{199}$ Hg=-0.18±0.03‰, but most likely reflects the isotopic composition of atmospheric Hg in a region largely influenced by industrial anthropogenic inputs. In Jiskra et al. (2015), odd-MIF average ( $\Delta^{199}$ Hg=-0.44±0.03‰) is similar to our study.

Nonetheless, results of  $\delta^{202}$ Hg,  $\Delta^{199}$ Hg and  $\Delta^{200}$ Hg in litter indicate that the origin of Hg in these samples is mostly atmospheric, as demonstrated in previous investigations, and exhibits negative MDF, slightly negative odd-MIF and close to zero even-MIF (Demers et al., 2013; Jiskra et al., 2015; Araujo

et al., 2018; Guedron et al., 2018; Miserendino et al., 2018; Yuan et al., 2019; Barre et al., 2020; Wang et al., 2021; Zhou et al., 2021).



**Figure 4.** Graphic of  $\Delta^{199}$ Hg as a function of average  $\delta^{202}$ Hg for litter, ash and soil samples analyzed in this work compared to other forest samples reported in the literature. Sources: Araujo et al. (2018), Demers et al. (2013), Guedron et al. (2018), Jiskra et al. (2018) and Miserendino et al. (2018).

*Soil:* The average concentrations of Hg<sub>Tot</sub> in soils of both study sites before burning (Table 1) are in the same range as those previously reported in the literature (e.g. Lacerda et al. (2004) and Michelazzo et al. (2010) for AF, and Almeida et al. (2005) for CJ). At both sites, Hg<sub>Tot</sub> before burning was homogeneously distributed in the different soil layers.

At AF, both the organic layer (0-1 cm) as the mineral layer (1-2 cm) had significant mercury losses after burning, with  $16 \pm 12\%$  of the mercury budget lost in the first layer and  $6 \pm 5\%$  in the second layer. Conversely, at CJ only the organic layer (0-1 cm) had significant losses ( $13 \pm 8\%$ ) (Table

S5), indicating that even though at CJ the burning experiment was much more severe than in AF (as discussed in section 4.3), mercury emissions from soils may be affected by several parameters.

Regarding the isotopic composition, large differences for MDF ( $\delta^{202}$ Hg) were observed between AF and CJ. Hg isotopic composition in soils may vary widely depending on the geogenic Hg contribution, origin of the atmospheric Hg deposition, type of soil and even how the nutrient cycling occurs at each location (Blum et al., 2014; Zheng et al., 2016), as illustrated in Fig. 4 reporting data from different forested ecosystems. For North American temperate forests not directly impacted by anthropogenic sources, the MDF and MIF-odd values reported by Demers et al. (2013), ( $\delta^{202}$ Hg = -0.87 ± 0.12%;  $\Delta^{199}$ Hg=-0.19 ± 0.02%) are very different from those obtained in this study. Conversely, the values reported by Araujo et al. (2018) ( $\delta^{202}$ Hg = -2.60 ± 0.34%;  $\Delta^{199}$ Hg=-0.55%) who also assessed nonimpacted forests in the Amazon, are closer to those obtained in our study. Among the forests, systematic negative values of MDF and MIF falling in a close range confirm the importance of all forests for the scavenging of atmospheric gaseous Hg and the litterfall transfer of this Hg from the litter to the soil.

The Hg isotopic composition does not exhibit significant differences in the soils sampled before and after burning, except for  $\Delta^{199}$ Hg from CJ (Table S8). These results may indicate that although fire leads to quantifiable Hg emissions from soil, this does not necessarily result in a significant isotopic fractionation of the residual fraction remaining in the soil.

*Ash:* The presence of Hg in ash after the burning experiments may be attributed to the incomplete emission of Hg initially present in the litter, and to the uptake of Hg emitted from the surface soil during burning. Despite some differences observed in the  $Hg_{Tot}$  and Hg isotopic composition of the litter and soil samples, ash from AF and CJ presented similar  $Hg_{Tot}$  (Table 1) and similar isotopic composition (p>0.05 for  $Hg_{Tot}$  and Hg isotopes, Table S8). This can be related to the similarities in the

chemical composition of the ash from both locations. Ash chemical composition did not differ significantly (p>0.05) between both sites for organic matter (Table S4), Hg<sub>Tot</sub> and major element composition (C, H, N) (Table S9). This suggests that Hg content and Hg isotopic composition in ashes can be significantly constrained by the ash chemical characteristics, that can vary under different burning experimental conditions. Therefore, the influence of the final ash composition, and the Hg fractionation confirm that Hg uptake by ashes is closely related to re-adsorption or condensation mechanisms of Hg onto ash particles during and after the burning experiment. This hypothesis can explain the final Hg isotopic composition of the ash, but not the exact main source of this Hg in the cleared forest system.

According to Sun (2019) who reviewed Hg isotopic fractionation associated with the coal combustion process, if MDF processes are expected during coal combustion, MIF are not. Reviewed literature data mainly reports enrichments in heavier isotopes in ash material, following MDF law, when compared to coal Hg isotopic composition. Using the same assumption for forest fires, the differences measured in MIF extent between litter and ash at CJ (Fig. 3b) suggests that the litter contribution to the Hg recovered in ash was low or insignificant. Indeed, for CJ,  $\Delta^{199}$ Hg determined in ash was significantly lower than in litter ( $\Delta^{199}$ Hg litter=-0.37 ±0.05%;  $\Delta^{199}$ Hg ash=-0.58 ±0.07%). Conversely,  $\Delta^{199}$ Hg in ash was like that in soils before burning ( $\Delta^{199}$ Hg ash=-0.59 ±0.03%), suggesting that Hg in ash mainly originated from soils. In addition,  $\delta^{202}$ Hg in ash at CJ was significantly higher than in soils before burning (Fig. 2b). This suggests that an MDF process occurs during soil heating and burning. This can be explained by the emission of lighter Hg isotopes to the atmosphere and a simultaneous ash enrichment of heavier Hg with higher  $\delta^{202}$ Hg. This corroborates the fact that forest fire can follow similar basic processes than coal combustion in a power plant as reported by Sun (2019).

The fractionation of Hg and the associated isotopic composition can likely be explained by the equilibrium between the two main Hg species emitted during a combustion process, such as GEM and particular bound Mmercury (PBM). When Hg is emitted during biomass combustion, both species are occurring, but their proportion can vary according to moisture and fuel nature, among other factors (Obrist et al., 2018). Furthermore, PBM is more easily deposited after burning than GEM and can easily be adsorbed on ash (De Simone et al., 2017; Sun, 2019). For coal combustion, Sun et al. (2014) reported significant isotopic fractionation following MDF pathways. They determined higher  $\delta^{202}$ Hg in the PBM associated with ash material, which was then enriched in heavier isotopes compared to GEM Hg isotopic composition. This resulting ion is very similar to our observation for ash isotopic composition at the CJ location. However, such an increase of  $\delta^{202}$ Hg in ash was not observed during the AF experiment, which indicates that other parameters are involved in the Hg fractionation processes from soils and that significant MDF of Hg stable isotopes will not necessarily occur in all fires.

#### 4.3 Factors influencing Hg isotopic composition during forest fire

Although the present dataset provided some information on Hg isotopic fractionation during forest fires, it also highlights how fractionation processes can vary according to the type of forest fire, especially for soil emissions.

One of the factors that differentiates forest fires is the severity, which is related to the intensity of burning and depends on factors that govern the fire behavior (e.g. propagation rate, duration and height of the flames), climatic conditions (temperature, relative humidity, wind and rain), topography, and quantity, size and moisture of live and dead vegetal fuel and its chemical and structural composition (Keeley et al., 2009; Mataix-Solera et al., 2011; Abraham et al., 2018). Although measuring burning severity is still a challenge due to the many variables involved, some parameters are frequently used to this end (Engle et al., 2006; Keeley et al., 2009).

In the experiments of AF and CJ, the consumption of biomass and the variations of organic matter content in soil were used to assess the burning severity. Biomass consumption completeness at AF averaged  $80 \pm 10\%$ , while at CJ it was  $90 \pm 11$  (Table S1 and S2). For the soil organic matter content [OM, % w w<sup>-1</sup>], different behaviors were observed between both locations (Table S10). In AF, [OM] did not change significantly after burning ([OM]<sub>0-1 cm</sub> before =  $18 \pm 6\%$ ; [OM]<sub>0-1 cm</sub> after =  $16 \pm 5\%$ ; p = 0.55), while in CJ this variation was substantial ([OM]<sub>0-1 cm</sub> before =  $21 \pm 5\%$ ; [0M]<sub>0-1 cm</sub> after =  $14 \pm 4\%$ ; p = 0.005). This indicates that burning at CJ resulted in an important consumption of soil organic matter, likely due to longer combustion and higher temperatures (Merino et al., 2018). Thus, we hypothesize that the burning conditions at CJ allowed higher temperatures to be reached during the experimental fire, enabling the consumption of the soil organic matter and the emission and isotopic fractionation of Hg between soils and ashes.

Likewise, different parameters influencing the severity of burning in previous studies were found to modify the isotopic composition of other elements, such as carbon, oxygen and nitrogen (Kato et al., 1999; Schumacher et al., 2011). Kato et al. (1999) observed that during biomass burning processes the volatile carbon species formed during the initial flaming phase were enriched in isotopically heavier carbon species (<sup>13</sup>C enrichment) compared to the initial fuel material, which exhibited lighter carbon isotopic composition (<sup>13</sup>C depletion) throughout the burning process and during the smoldering phase (i.e. flameless burning phase with significant gas emissions). Therefore, different burning settings that can result in a longer or smaller smoldering phase may influence differently the isotopic composition of the burning products, favoring either the production of isotopically lighter or heavier species. Based on the same assumptions for Hg emissions from soils during biomass burning, more pronounced isotopic fractionations (i.e. MDF) may be expected in longer burning episodes with more pronounced smoldering phases. These conditions in which greater amount of energy is given throughout a longer burning period were likely achieved during CJ experiment.

Schumacher et al. (2011) evaluated the oxygen isotopic composition (<sup>16</sup>O vs <sup>18</sup>O) in the CO<sub>2</sub> formed after the combustion of different types of fuels and under different conditions. They reported that the composition of the fuel load and the comburent gases strongly influence the isotopic composition of the emitted CO<sub>2</sub>. However, several processes may affect whether the resulting gas will have an isotopic composition either more relatable to the comburent gas (i.e. lighter isotopic composition or <sup>16</sup>O enrichment), or to the fuel load (plant tissues, with heavier isotopic composition for carbon and oxygen). For wet fuel samples, the fractionation was smaller, resulting in lighter isotopic composition (depletion of <sup>13</sup>C and <sup>18</sup>O isotopes) of the CO<sub>2</sub> compared with dry fuels. These authors also observed that for higher temperatures reached during burning, the gases produced had heavier carbon and oxygen isotopic composition compared to smaller temperatures, indicating that when higher temperatures are reached the influence of the fuel isotopic composition may increase in the final product.

Expanding these previous conclusions for lighter elements to Hg emissions during biomass burning, several parameters may affect Hg fractionation and isotopic composition during forest burning episodes. Even though the temperature was not measured during the burning experiments, we suggest that the combustion temperature and fuel moisture may act as important factors for Hg emission and fractionation in the soil/litter/ash system. These hypotheses are based on the fact that no significant losses of soil OM were observed for AF experiment with dominant wet fuels, while much drier fuels were burnt during the CJ experiment. During burning, OM consumption can only be observed above 300 °C (González-Pérez et al., 2004) and fuel moisture directly impacts the combustion completeness and therefore, the fire temperature itself (Certini, 2005). This infers that these two factors are both significantly influencing differences in the fate and fractionation of Hg observed between AF and CJ experiments.

Considering the isotopic composition of the fuel material (i.e. litter and surface soils) and of the resulting ash and soil after burning, we suggest that Hg from the litter was almost totally emitted to the atmosphere while Hg from surface soil was partially and variably emitted as a function of several parameters, such as fire temperature and moisture content of fuel. We highlight here that the burning conditions play a fundamental role in the isotopic fractionation of the Hg species emitted, suggesting that further controlled experiments are required to better understand this complex dynamic.

#### 4.4 Mercury isotopic fingerprint of forest fire emissions

Rayleigh's equation is commonly used to access the isotopic composition during a particular chemical reaction. It describes the partition between two isotopes as the initial reservoir decrease along with reaction advancement and time. This equation can only be used if the following principles are applied: 1) the material is continually removed from a mixed system that contains all the evolved species; 2) The isotopic fractionation can be described in any instant by a fractionation factor ( $\alpha$ ) and 3)  $\alpha$  does not change throughout the process (Kendall and Doctor, 2003; Hintelmann and Zheng, 2011).

As pointed out in the previous discussion, several variables act simultaneously during forest burning, making it almost impossible to determine a fractionation factor for such complex processes and environments. A conservative approach may be applied to provide an initial estimate of the forest burning Hg isotopic signature emitted to the atmosphere. Considering the evolved environmental compartments as part of a conservative mass relation, the isotopic composition of reagents and products of the burning can be described by the mass balance given in Equation 3.

$$\overline{(EF_{Soil} * \overline{CI_{Soil0-1cm}})} + \overline{(EF_{biomass} * \overline{CI_{biomass}})} = \overline{(\overline{Hg_{ash}} * \overline{CI_{ash}})} + \overline{EF_{Atm} * \overline{CI_{Atm}}})$$
(3)

- Where:
- $\overline{EF_{Soil}}$  = Average mass of Hg emitted by soils (in  $\mu$ g of Hg per m<sup>2</sup>);
- $\overline{EF_{Biomass}}$  = Average mass of Hg emitted by biomass (in µg of Hg per m<sup>2</sup>);
- $\overline{Hg_{ash}}$  = Average mass of Hg remaining in ash (in µg of Hg per m<sup>2</sup>);

 $\overline{EF_{Atm}}$  = Average mass of total Hg emitted to the atmosphere due to forest burning (sum of all emitted species (GEM, PBM, etc.), in µg of Hg per m<sup>2</sup>);

 $\overline{IC_X}$  = estimated average isotopic composition  $\delta^{202}$ Hg,  $\Delta^{199}$ Hg,  $\Delta^{200}$ Hg for each studied matrix (where X is the soil, biomass, ash or atmosphere) (in ‰).

The detail of the calculations performed to obtain these different masses is presented in the SI (Text S3). By considering Equation 3 as an acceptable first approximation and using the different values obtained for Hg average isotopic composition of each compartment (Table 2) together with the average EF or remaining mass (Table S11) in each compartment, we estimate the average isotopic composition of the atmospheric Hg emissions presented in Table 3.

**Table 3.** Average Hg isotopic composition obtained for soils, litter and ash and calculated for the atmospheric emissions due to the Candeias do Jamari experimental burn

Compartment (mean $\pm 1SD$ )							
Isotopes	0-1-cm soil layer before burning (N=5)	Litter (N=9)	Ash (N=9)	Atmosphere			
δ <sup>202</sup> Hg (‰)	-2.02 ± 0.14	-1.63 ± 0.16	$-1.78 \pm 0.10$	-1.79 ± 0.24			
Δ <sup>200</sup> Hg (‰)	$-0.02 \pm 0.01$	$-0.07 \pm 0.04$	$-0.03 \pm 0.02$	$-0.05 \pm 0.04$			
Δ <sup>199</sup> Hg (‰)	$-0.58 \pm 0.02$	$-0.37 \pm 0.05$	$-0.58 \pm 0.06$	$-0.45 \pm 0.12$			

Up to now, studies on Hg isotopic composition due to combustion processes were only performed for coal (Sun et al., 2014; Tang et al., 2017; Sun, 2019). For global coal, Sun et al. (2014) reported  $\delta^{202}$ Hg = -1.2 ± 0.5‰ (1SD). For coals from different locations these authors concluded that due to the variability of  $\delta^{202}$ Hg between different coals, their emissions could result in different  $\delta^{202}$ Hg, reflecting the high variability observed in various locations (1SD=0.5‰). Considering that the isotopic composition of plants and soils varies depending on the location, type of plant, climatic conditions, among other factors (Demers et al., 2013; Fu et al., 2019), significant uncertainties can also be expected for the isotopic composition of Hg emissions from forest fires. The relatively high uncertainty obtained for the estimated isotopic composition of the Hg emitted to the atmosphere in this study (Table 3) is therefore consistent and overlaps with the expected variability for Hg emissions for different types of forest fire. The present estimate can therefore be considered as an initial fingerprint of atmospheric Hg isotopic composition resulting from forest fire.

#### Conclusion

The results obtained indicate that a burnt forest is a complex environment, with Hg emissions being affected by several parameters. Mercury bound to litter is mostly emitted to the atmosphere, while soil Hg may be partially emitted, varying accordingly to the burning conditions. In this way, Hg isotopic fractionation was determined during forest fires but may occur at very different extent. Several factors may act altogether, influencing the Hg isotopic composition in the fuels and the burning process itself. Based on our findings, we conclude that Hg isotopic fractionation may occur during forest burning, mainly following MDF, while no significant MIF variations can be observed. To better understand Hg emissions and isotopic fractionation processes due to forest burning more studies should be performed in different areas and types of forests, but also the influence of fuel and burning conditions should be investigated in controlled conditions.

#### 494 Acknowledgements

495

496

497

498

499

500

501

502

503

504

505

This work was funded by The São Paulo Research Foundation (FAPESP) (Projects 2008/04490-4, 2010/19040-4, 2014/00555-5 and 2016/14227-5) and also partially funded by the Regional Council of Nouvelle Aquitaine (France) and French National Research Agency (ANR). Larissa Richter received a fellowship from the Brazilian Coordination for the Improvement of Higher Education Personnel, CAPES, (Financing code 001). We also thank the Brazilian Environmental Secretary for authorizing the experiments that enabled this work. For the experimental work, we thank the owners of the Caiabi Farm, the co-workers from the Brazilian Institute of Environment and Renewable Natural Resources (IBAMA) and the Brazilian National Institute of Spatial Research (INPE). This work is a contribution to the European MercOx project (EMPIR EURAMET, Grant number 16ENV01). Jim Hesson copyedited the manuscript (https://www.academicenglishsolutions.com/editing-service).

506

507

#### References

- Abraham, J., Dowling, K., Florentine, S. (2018). Effects of prescribed fire and post-fire rainfall on
- mercury mobilization and subsequent contamination assessment in a legacy mine site in Victoria,
- 510 Australia. Chemosphere 190, 144-153.
- Almeida, M.D., Lacerda, L.D., Bastos, W.R., and Herrmann, J.C. (2005). Mercury loss from soils
- following conversion from forest to pasture in Rondonia, Western Amazon, Brazil. *Environmental*
- 513 *Pollution* 137, 179-186.
- Aparecido, L.E.D., De Moraes, J.R.D.C., De Meneses, K.C., Torsoni, G.B., De Lima, R.F., and
- Costa, C.T.S. (2020). Koppen-Geiger and Camargo climate classifications for the Midwest of
- Brasil. *Theoretical and Applied Climatology* 142, 1133-1145.

- Araujo, B.F., Hintelmann, H., Dimock, B., De Lima Sobrinho, R., Bernardes, M.C., De Almeida,
- M.G., Krusche, A.V., Rangel, T.P., Thompson, F., and De Rezende, C.E. (2018). Mercury
- speciation and Hg stable isotope ratios in sediments from Amazon floodplain lakes—Brazil. 63,
- 520 1134-1145.
- Barre, J.P.G., Deletraz, G., Sola-Larranaga, C., Santamaria, J.M., Berail, S., Donard, O.F.X., and
- Amouroux, D. (2018). Multi-element isotopic signature (C, N, Pb, Hg) in epiphytic lichens to
- discriminate atmospheric contamination as a function of land-use characteristics (Pyrenees-
- Atlantiques, SW France). *Environmental Pollution* 243, 961-971.
- Barre, J.P.G., Queipo-Abad, S., Sola-Larrañaga, C., Deletraz, G., Bérail, S., Tessier, E., Elustondo
- Valencia, D., Santamaría, J.M., De Diego, A., and Amouroux, D. (2020). Comparison of the
- Isotopic Composition of Hg and Pb in Two Atmospheric Bioaccumulators in a Pyrenean Beech
- Forest (Iraty Forest, Western Pyrenees, France/Spain). 1.
- Bergquist, B.A., and Blum, J.D. (2007). Mass-dependent and mass-independent fractionation of Hg
- isotopes in aquatic systems. *Geochimica Et Cosmochimica Acta* 71, A83-A83.
- Bishop, K., Shanley, J.B., Riscassi, A., De Wit, H.A., Eklof, K., Meng, B., Mitchell, C., Osterwalder,
- S., Schuster, P.F., Webster, J., and Zhu, W. (2020). Recent advances in understanding and
- measurement of mercury in the environment: Terrestrial Hg cycling. Science of the Total
- *Environment* 721.
- Blum, J.D., Sherman, L.S., and Johnson, M.W. (2014). Mercury Isotopes in Earth and Environmental
- Sciences. *Annual Review of Earth and Planetary Sciences*, Vol 42 42, 249-269.
- Brown, I.F., Martinelli, L.A., Thomas, W.W., Moreira, M.Z., Ferreira, C.a.C., and Victoria, R.A.
- 538 (1995). Uncertainty in the Biomass of Amazonian Forests an Example from Rondonia, Brazil.
- *Forest Ecology and Management* 75, 175-189.

- 540 Carmenta, R., Parry, L., Blackburn, A., Vermeylen, S., and Barlow, J. (2011). Understanding
- Human-Fire Interactions in Tropical Forest Regions: a Case for Interdisciplinary Research across
- the Natural and Social Sciences. *Ecology and Society* 16.
- Carvalho, J.A., Costa, F.S., Veras, C.a.G., Sandberg, D.V., Alvarado, E.C., Gielow, R., Serra, A.M.,
- and Santos, J.C. (2001). Biomass fire consumption and carbon release rates of rainforest-clearing
- experiments conducted in northern Mato Grosso, Brazil. Journal of Geophysical Research-
- 546 Atmospheres 106, 17877-17887.
- 547 Certini, G. (2005). Effects of fire on properties of forest soils: a review. *Oecologia* 143, 1-10.
- Chave, J., Navarrete, D., Almeida, S., Alvarez, E., Aragao, L.E.O.C., Bonal, D., Chatelet, P., Silva-
- Espejo, J.E., Goret, J.Y., Von Hildebrand, P., Jimenez, E., Patino, S., Penuela, M.C., Phillips,
- O.L., Stevenson, P., and Malhi, Y. (2010). Regional and seasonal patterns of litterfall in tropical
- South America. *Biogeosciences* 7, 43-55.
- Chen, C., Wang, H.H., Zhang, W., Hu, D., Chen, L., and Wang, X.J. (2013). High-resolution
- inventory of mercury emissions from biomass burning in China for 2000-2010 and a projection for
- 554 2020. Journal of Geophysical Research-Atmospheres 118, 12248-12256.
- De Simone, F., Artaxo, P., Bencardino, M., Cinnirella, S., Carbone, F., D'amore, F., Dommergue, A.,
- Feng, X.B., Gencarelli, C.N., Hedgecock, I.M., Landis, M.S., Sprovieri, F., Suzuki, N., Wangberg,
- I., and Pirrone, N. (2017). Particulate-phase mercury emissions from biomass burning and impact
- on resulting deposition: a modelling assessment. Atmospheric Chemistry and Physics 17, 1881-
- 559 1899.
- De Simone, F., Cinnirella, S., Gencarelli, C.N., Yang, X., Hedgecock, I.M., and Pirrone, N. (2015).
- Model Study of Global Mercury Deposition from Biomass Burning. Environmental Science &
- 562 *Technology* 49, 6712-6721.

- Demers, J.D., Blum, J.D., and Zak, D.R. (2013). Mercury isotopes in a forested ecosystem:
- Implications for air-surface exchange dynamics and the global mercury cycle. *Global*
- 565 Biogeochemical Cycles 27, 222-238.
- Engle, M.A., Gustin, M.S., Johnson, D.W., Murphy, J.F., Miller, W.W., Walker, R.F., Wright, J., and
- Markee, M. (2006). Mercury distribution in two Sierran forest and one desert sagebrush steppe
- ecosystems and the effects of fire. Science of the Total Environment 367, 222-233.
- 569 Enrico, M., Le Roux, G., Marusczak, N., Heimburger, L.E., Claustres, A., Fu, X.W., Sun, R.Y., and
- Sonke, J.E. (2016). Atmospheric Mercury Transfer to Peat Bogs Dominated by Gaseous
- Elemental Mercury Dry Deposition. *Environmental Science & Technology* 50, 2405-2412.
- Feinberg, A., T. Dlamini, M. Jiskra, V. Shah, and N. E. Selin. 2022. Evaluating atmospheric mercury
- 573 (Hg) uptake by vegetation in a chemistry-transport model. *Environmental Science: Processes &*
- 574 *Impacts*. Royal Society of Chemistry. doi:10.1039/D2EM00032F.
- 575 Ferraz, S.F.D., Vettorazzi, C.A., Theobald, D.M., and Ballester, M.V.R. (2005). Landscape dynamics
- of Amazonian deforestation between 1984 and 2002 in central Rondonia, Brazil: assessment and
- future scenarios. *Forest Ecology and Management* 204, 67-83.
- 578 Fostier, A.H., Melendez-Perez, J.J., and Richter, L. (2015). Litter mercury deposition in the
- Amazonian rainforest. *Environmental Pollution* 206, 605-610.
- 580 Friedli, H.R., Arellano, A.F., Cinnirella, S., and Pirrone, N. (2009). Initial Estimates of Mercury
- Emissions to the Atmosphere from Global Biomass Burning. Environmental Science &
- 582 *Technology* 43, 3507-3513.
- Fu, X., Zhang, H., Liu, C., Zhang, H., Lin, C.-J., and Feng, X. (2019). Significant Seasonal
- Variations in Isotopic Composition of Atmospheric Total Gaseous Mercury at Forest Sites in
- China Caused by Vegetation and Mercury Sources. *Environmental Science & Technology* 53,
- 586 13748-13756.

- 587 González-Pérez, J.A., González-Vila, F.J., Almendros, G., and Knicker, H. (2004). The effect of fire
- on soil organic matter--a review. *Environment international* 30, 855-870.
- Guedron, S., Arnouroux, D., Tessier, E., Grirnaldi, C., Barre, J., Berail, S., Perrot, V., and Grimaldi,
- M. (2018). Mercury Isotopic Fractionation during Pedogenesis in a Tropical Forest Soil Catena
- 591 (French Guiana): Deciphering the Impact of Historical Gold Mining. *Environmental Science &*
- 592 *Technology* 52, 11573-11582.
- Gustin, M.S., Huang, J.Y., Miller, M.B., Peterson, C., Jaffe, D.A., Ambrose, J., Finley, B.D., Lyman,
- 594 S.N., Call, K., Talbot, R., Feddersen, D., Mao, H.T., and Lindberg, S.E. (2013). Do We
- 595 Understand What the Mercury Speciation Instruments Are Actually Measuring? Results of
- 596 RAMIX. Environmental Science & Technology 47, 7295-7306.
- 597 Gworek, B., Dmuchowski, W., and Baczewska-Dabrowska, A.H. (2020). Mercury in the terrestrial
- environment: a review. *Environmental Sciences Europe* 32.
- Hintelmann, H., and Zheng, W. (2011). "Tracking Geochemical Transformations and Transport of
- Mercury through Isotope Fractionation," in *Environmental Chemistry and Toxicology of Mercury*,
- 601 eds. G. Liu, Y. Cai & N. O'driscoll.), 293-327.
- 602 INPE (2022). Monitoramento do Desmatamento da Floresta Amazônica Brasileira por Satélite
- [Online]. Available: <a href="http://www.obt.inpe.br/OBT/assuntos/programas/amazonia/prodes">http://www.obt.inpe.br/OBT/assuntos/programas/amazonia/prodes</a>
- [Accessed].
- Jiskra, M., Sonke, J.E., Obrist, D., Bieser, J., Ebinghaus, R., Myhre, C.L., Pfaffhuber, K.A.,
- Wangberg, I., Kyllonen, K., Worthy, D., Martin, L.G., Labuschagne, C., Mkololo, T., Ramonet,
- M., Magand, O., and Dommergue, A. (2018). A vegetation control on seasonal variations in global
- atmospheric mercury concentrations. *Nature Geoscience* 11, 244-+.
- Jiskra, M., Wiederhold, J.G., Skyllberg, U., Kronberg, R.M., Hajdas, I., and Kretzschmar, R. (2015).
- Mercury Deposition and Re-emission Pathways in Boreal Forest Soils Investigated with Hg
- Isotope Signatures. *Environmental Science & Technology* 49, 7188-7196.

- Kato, S., Akimoto, H., Röckmann, T., Bräunlich, M., and Brenninkmeijer, C.a.M. (1999). Stable
- 613 isotopic compositions of carbon monoxide from biomass burning experiments. *Atmospheric*
- 614 Environment 33, 4357-4362.
- Keeley, J.E., Safford, H., Fotheringham, C.J., Franklin, J., and Moritz, M. (2009). The 2007 Southern
- 616 California Wildfires: Lessons in Complexity. *Journal of Forestry* 107, 287-296.
- Kendall, C., and Doctor, D.H. (2003). "5.11 Stable Isotope Applications in Hydrologic Studies," in
- 618 Treatise on Geochemistry, eds. H.D. Holland & K.K. Turekian. (Oxford: Pergamon), 319-364.
- Kumar, A., Wu, S.L., Huang, Y.X., Liao, H., and Kaplan, J.O. (2018). Mercury from wildfires:
- Global emission inventories and sensitivity to 2000-2050 global change. *Atmospheric*
- 621 Environment 173, 6-15.
- 622 Kwon, S.Y., Blum, J.D., Yin, R., Tsui, M.T-K, Yang, Y.O., Choi, J.W. (2020). Mercury stable
- isotopes for monitoring the effectivness of the Minamata Convention on Mercury. Earth-Science
- 624 Reviews 203, 103111.
- Lacerda, L.D., De Souza, M., and Ribeiro, M.G. (2004). The effects of land use change on mercury
- distribution in soils of Alta Floresta, Southern Amazon. *Environmental Pollution* 129, 247-255.
- 627 Li, X.Y., Li, Z.G., Chen, J., Zhang, L.M., Yin, R.S., Sun, G.Y., Meng, B., Cui, Z.K., and Feng, X.B.
- 628 (2021). Isotope signatures of atmospheric mercury emitted from residential coal combustion.
- 629 Atmospheric Environment 246.
- 630 Liu, H.-W., Shao, J.-J., Yu, B., Liang, Y., Duo, B., Fu, J.-J., Yang, R.-Q., Shi, J.-B., and Jiang, G.-B.
- 631 (2019). Mercury isotopic compositions of mosses, conifer needles, and surface soils: Implications
- for mercury distribution and sources in Shergyla Mountain, Tibetan Plateau. *Ecotoxicology and*
- 633 Environmental Safety 172, 225-231.
- Mataix-Solera, J., Cerda, A., Arcenegui, V., Jordan, A., and Zavala, L.M. (2011). Fire effects on soil
- aggregation: A review. *Earth-Science Reviews* 109, 44-60.

- Melendez-Perez, J.J., and Fostier, A.H. (2013). Assessment of direct Mercury Analyzer® to quantify
- mercury in soils and leaf samples. *Journal of the Brazilian Chemical Society* 24, 1880-1886.
- Melendez-Perez, J.J., Fostier, A.H., Carvalho, J.A., Windmoller, C.C., Santos, J.C., and Carpi, A.
- 639 (2014). Soil and biomass mercury emissions during a prescribed fire in the Amazonian rain forest.
- 640 Atmospheric Environment 96, 415-422.
- Merino et al. (2018). Inferring changes in soil organic matter in post-wildfire soil burn severity levels
- in a temperate climate. Science of the Total Environment 627 (2018) 622–632.
- Michelazzo, P.a.M., Fostier, A.H., Magarelli, G., Santos, J.C., and De Carvalho, J.A. (2010).
- Mercury emissions from forest burning in southern Amazon. *Geophysical Research Letters* 37.
- Miserendino, R.A., Guimardes, J.R.D., Schudel, G., Ghosh, S., Godoy, J.M., Silbergeld, E.K., Lees,
- P.S.J., and Bergquist, B.A. (2018). Mercury Pollution in Amapa, Brazil: Mercury Amalgamation
- in Artisanal and Small-Scale Gold Mining or Land-Cover and Land-Use Changes? Earth and
- 648 *Space Chemistry* 2, 441-450.
- North Central Regional Research, N. (2012). "Recommended Chemical Soil Test Procedures for the
- North Central Region". (United States of America: North Central Regional Research).
- Obrist, D., Kirk, J.L., Zhang, L., Sunderland, E.M., Jiskra, M., and Selin, N.E. (2018). A review of
- global environmental mercury processes in response to human and natural perturbations: Changes
- of emissions, climate, and land use. *Ambio* 47, 116-140.
- Outridge, P.M., Mason, R.P., Wang, F., Guerrero, S., and Heimbürger-Boavida, L.E. (2018).
- Updated Global and Oceanic Mercury Budgets for the United Nations Global Mercury
- Assessment 2018. Environmental Science & Technology 52, 11466-11477.
- 657 Schudel, G., Miserendino, R.A., Veiga, M.M., Velasquez-López, P.C., Lees, P.S.J., Winland-Gaetz,
- 658 S., Davée Guimarães, J.R., and Bergquist, B.A. (2018). An investigation of mercury sources in the
- Puyango-Tumbes River: Using stable Hg isotopes to characterize transboundary Hg pollution.
- 660 *Chemosphere* 202, 777-787.

- Schumacher, M., Werner, R.A., Meijer, H.a.J., Jansen, H.G., Brand, W.A., Geilmann, H., and
- Neubert, R.E.M. (2011). Oxygen isotopic signature of CO<sub>2</sub> from combustion
- processes. *Atmospheric Chemistry and Physics* 11, 1473-1490.
- 664 Shi, Y.S., Zhao, A.M., Matsunaga, T., Yamaguchi, Y., Zang, S.Y., Li, Z.Q., Yu, T., and Gu, X.F.
- 665 (2019). High-resolution inventory of mercury emissions from biomass burning in tropical
- continents during 2001-2017. Science of the Total Environment 653, 638-648.
- Sun, R., Sonke, J.E., Heimbürger, L.-E., Belkin, H.E., Liu, G., Shome, D., Cukrowska, E., Liousse,
- 668 C., Pokrovsky, O.S., and Streets, D.G. (2014). Mercury Stable Isotope Signatures of World Coal
- Deposits and Historical Coal Combustion Emissions. Environmental Science & Technology 48,
- 670 7660-7668.
- Sun, R.Y. (2019). Mercury Stable Isotope Fractionation During Coal Combustion in Coal-Fired
- Boilers: Reconciling Atmospheric Hg Isotope Observations with Hg Isotope Fractionation Theory.
- *Bulletin of Environmental Contamination and Toxicology* 102, 657-664.
- 674 Tang, S., Feng, C., Feng, X., Zhu, J., Sun, R., Fan, H., Wang, L., Li, R., Mao, T., and Zhou, T.
- 675 (2017). Stable isotope composition of mercury forms in flue gases from a typical coal-fired power
- plant, Inner Mongolia, northern China. *Journal of Hazardous Materials* 328, 90-97.
- Wang, X., Bao, Z.D., Lin, C.J., Yuan, W., and Feng, X.B. (2016). Assessment of Global Mercury
- Deposition through Litterfall. *Environmental Science & Technology* 50, 8548-8557.
- Wang, X., Luo, J., Yin, R.S., Yuan, W., Lin, C.J., Sommar, J., Feng, X.B., Wang, H.M., and Lin, C.
- 680 (2017). Using Mercury Isotopes To Understand Mercury Accumulation in the Montane Forest
- Floor of the Eastern Tibetan Plateau. *Environmental Science & Technology* 51, 801-809.
- Wang, X., Yuan, W., Lin, C.-J., Zhang, L., Zhang, H., and Feng, X. (2019). Climate and Vegetation
- As Primary Drivers for Global Mercury Storage in Surface Soil. *Environmental Science &*
- 684 *Technology* 53, 10665-10675.

- Wang, X., Yuan, W., Lin, C.-J., Feng, X. (2021). Mercury cycling and isotopic fractionation in
- global forests. Critical Reviews in Environmental Science and Technology.
- Witt, E.L., Kolka, R.K., Nater, E.A., Wickman, T.R.J.W., Air,, and Pollution, S. (2009). Influence of
- the Forest Canopy on Total and Methyl Mercury Deposition in the Boreal Forest. Water Air and
- 689 *Soil Pollution* 199, 3-11.

- 690 Yuan, W., Sommar, J., Lin, C.-J., Wang, X., Li, K., Liu, Y., Zhang, H., Lu, Z., Wu, C., and Feng, X.
- 691 (2019). Stable Isotope Evidence Shows Re-emission of Elemental Mercury Vapor Occurring after
- Reductive Loss from Foliage. *Environmental Science & Technology* 53, 651-660.
- Zhang, H., Yin, R.S., Feng, X.B., Sommar, J., Anderson, C.W.N., Sapkota, A., Fu, X.W., and
- Larssen, T. (2013). Atmospheric mercury inputs in montane soils increase with elevation:
- 695 evidence from mercury isotope signatures. *Scientific Reports* 3.
- Zheng, W., Obrist, D., Weis, D., and Bergquist, B.A. (2016). Mercury isotope compositions across
- North American forests. *Global Biogeochemical Cycles* 30, 1475-1492.
- Zhou, J., Obrist, D., Dastoor, A., Jiskra, M., and Ryjkov, A. (2021). Vegetation uptake of mercury
- and impacts on global cycling. *Nature Reviews Earth & Environment* 2, 269-284.

Supplementary Material

Click here to access/download **Supplementary Material**Richter et al. -Supplementary Information.docx